# NDIS Families and Carers Outcomes

Appendix C
Families and Carers of participants
aged 25 and over

**June 2019** 

### **Contents**

Appendix C.1 - Baseline indicators for SF and LF - aggregate	4
Appendix C.1.1 - Government benefits	4
Appendix C.1.2 - Rights and advocacy	4
Appendix C.1.3 - Families feel supported	5
Appendix C.1.4 - Access to services	6
Appendix C.1.5 - Families have succession plans	7
Appendix C.1.6 - Families enjoy health and wellbeing	7
Appendix C.2 - Baseline indicators for SF and LF - participant characteristics	9
Appendix C.2.1 - Government benefits	9
Baseline indicators for SF - participant characteristics	9
Appendix C.2.2 - Rights and advocacy	11
Baseline indicators for SF - participant characteristics	11
Appendix C.2.2 - Rights and advocacy	14
Baseline indicators for LF - participant characteristics	14
Appendix C.2.3 - Families feel supported	17
Baseline indicators for SF - participant characteristics	17
Appendix C.2.3 - Families feel supported	19
Baseline indicators for LF - participant characteristics	19
Appendix C.2.4 - Access to services	22
Baseline indicators for SF - participant characteristics	22
Appendix C.2.4 - Access to services	24
Baseline indicators for LF - participant characteristics	24
Appendix C.2.5 - Families have succession plans	27
Baseline indicators for SF - participant characteristics	27
Appendix C.2.6 - Families enjoy health and wellbeing	29
Baseline indicators for SF - participant characteristics	29
Appendix C.2.6 - Families enjoy health and wellbeing	35
Baseline indicators for LF - participant characteristics	35
Appendix C.3 - Longitudinal indicators for SF and LF from baseline to 1st review - aggregate	38
Appendix C.3.1 - Government benefits	38
Appendix C.3.2 - Rights and advocacy	38
Appendix C.3.3 - Families feel supported	39
Appendix C.3.4 - Access to services	40
Appendix C.3.5 - Families have succession plans	41
Appendix C.3.6 - Families enjoy health and wellbeing	41
Appendix C.4 - Longitudinal change in indicators for SF and LF from baseline to 1st review - participant characteristics	43
Appendix C.4.1 - Government benefits	43
Longitudinal change in indicators for SF from baseline to 1st review - participant characteristic	cs43
Appendix C.4.2 - Rights and advocacy	45
Longitudinal change in indicators for SF from baseline to 1st review - participant characteristic	cs45
Appendix C 4.2 - Rights and advocacy	48

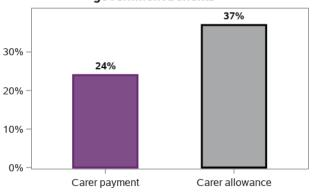
Longitudinal change in indicators for LF from baseline to 1st review - participant characteristics	48
Appendix C.4.3 - Families feel supported	51
Longitudinal change in indicators for SF from baseline to 1st review - participant characteristics	51
Appendix C.4.3 - Families feel supported	54
Longitudinal change in indicators for LF from baseline to 1st review - participant characteristics	54
Appendix C.4.4 - Access to services	56
Longitudinal change in indicators for SF from baseline to 1st review - participant characteristics	56
Appendix C.4.4 - Access to services	59
Longitudinal change in indicators for LF from baseline to 1st review - participant characteristics	59
Appendix C.4.5 - Families have succession plans	61
Longitudinal change in indicators for SF from baseline to 1st review - participant characteristics	61
Appendix C.4.6 - Families enjoy health and wellbeing	64
Longitudinal change in indicators for SF from baseline to 1st review - participant characteristics	64
Appendix C.4.6 - Families enjoy health and wellbeing	70
Longitudinal change in indicators for LF from baseline to 1st review - participant characteristics	70
Appendix C.5 - Longitudinal indicators for SF and LF from baseline to 2nd review - aggregate	74
Appendix C.5.1 - Government benefits	74
Appendix C.5.2 - Rights and advocacy	74
Appendix C.5.3 - Families feel supported	75
Appendix C.5.4 - Access to services	76
Appendix C.5.5 - Families have succession plans	77
Appendix C.5.6 - Families enjoy health and wellbeing	77
Appendix C.6 - Longitudinal change in indicators for SF and LF from baseline to 2nd review -	<b>7</b> 0
participant characteristics	
Appendix C.6.1 - Government benefits	
Longitudinal change in indicators for SF from baseline to 2nd review - participant characteristics	
Appendix C.6.2 - Rights and advocacy	
Longitudinal change in indicators for SF from baseline to 2nd review - participant characteristics	
Appendix C.6.2 - Rights and advocacy	83
Longitudinal change in indicators for LF from baseline to 2nd review - participant characteristics	
Appendix C.6.3 - Families feel supported	
Longitudinal change in indicators for SF from baseline to 2nd review - participant characteristics	
Appendix C.6.3 - Families feel supported	
Longitudinal change in indicators for LF from baseline to 2nd review - participant characteristics	
Appendix C.6.4 - Access to services	86
Longitudinal change in indicators for SF from baseline to 2nd review - participant characteristics	
Appendix C.6.4 - Access to services	
Longitudinal change in indicators for LF from baseline to 2nd review - participant characteristics	88

Appendix C.6.5 - Families have succession plans	88
Longitudinal change in indicators for SF from baseline to 2nd review - participant characte	
Appendix C.6.6 - Families enjoy health and wellbeing	90
Longitudinal change in indicators for SF from baseline to 2nd review - participant characte	
Appendix C.6.6 - Families enjoy health and wellbeing	
Longitudinal change in indicators for LF from baseline to 2nd review - participant character	ristics
Appendix C.7 - Has the NDIS helped? questions	94
Aggregate summary at 1st review	94
Appendix C.8 - Has the NDIS helped? indicators for SF and LF at 1st review - participant characteristics	95
Appendix C.8.1 - All domains	95
Has The NDIS Helped? indicators for SF at 1st review - participant characteristics	95
Appendix C.8.1 - All domains	100
Has The NDIS Helped? indicators for LF at 1st review - participant characteristics	100
Appendix C.9 - Has the NDIS helped? questions	103
Aggregate summary at 2nd review	103
Appendix C.10 - Has the NDIS helped? indicators for SF and LF at 2nd review - participant characteristics	104
Appendix C.10.1 - All domains	104
Has The NDIS Helped? indicators for SF at 2nd review - participant characteristics	104
Appendix C.10.1 - All domains	108
Has The NDIS Helped2 indicators for LE at 2nd review - participant characteristics	108

#### Appendix C.1 - Baseline indicators for SF and LF - aggregate

#### Appendix C.1.1 - Government benefits

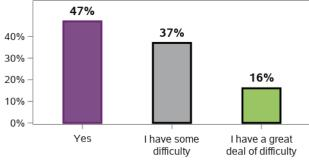
## Please specify whether you currently receive any government benefits



28467 responses; 0 missing

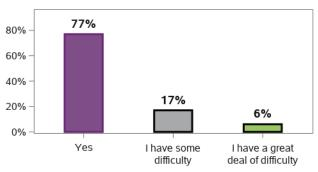
#### Appendix C.1.2 - Rights and advocacy

#### I am able to identify the needs of my family member with disability and my family and know how to access available services and supports to meet those needs



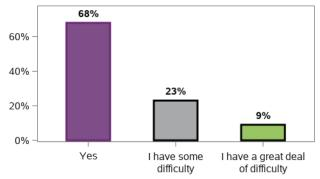
27148 responses; 1319 missing

## I understand my rights and the rights of my family member with disability



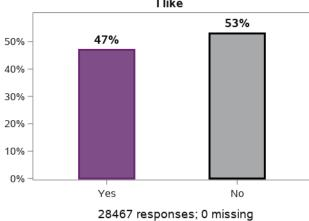
1642 responses; 0 missing

#### I am able to advocate (stand up) for my family member: I am able to speak up if we have issues or problems with accessing supports

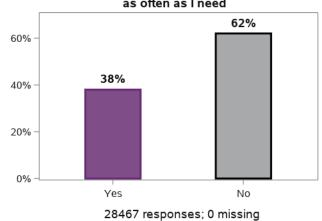


27104 responses; 1363 missing

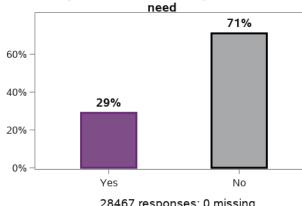
#### I have friends and family that I see as often as I like



#### I have people who I can ask for practical help as often as I need

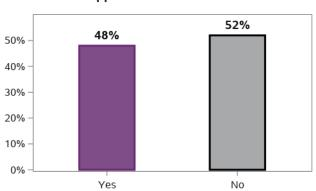


## I have people who I can ask to support my family member with disability as often as I



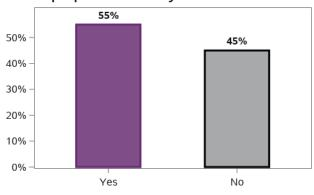
28467 responses; 0 missing

#### I have people who I can ask for emotional support as often as I need



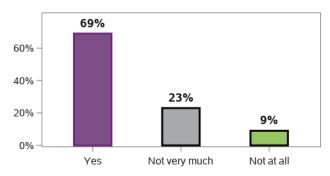
28467 responses; 0 missing

#### I have as much contact with other families of people with disability as I would like



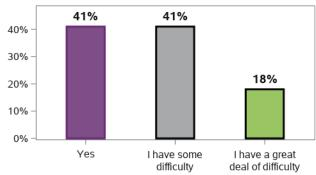
1641 responses; 1 missing

## I feel that the services my family member with disability and my family use listen to me



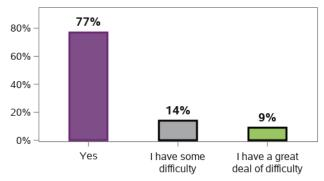
26337 responses; 2130 missing

#### I feel in control in selecting services and supports that meet the needs of my family member with disability and my family



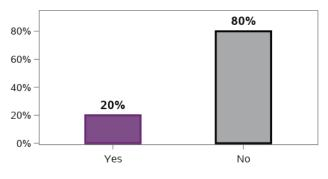
26441 responses; 2026 missing

#### I work in partnership with professionals and service providers to meet the needs of my family member with disability



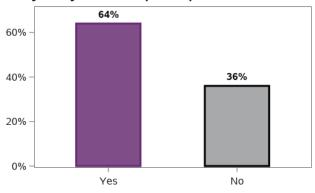
1637 responses; 5 missing

## The services my family member with disability and my family receive meet our needs



28467 responses; 0 missing

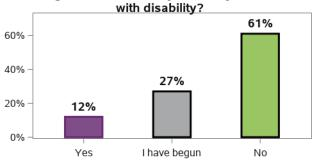
## The services my family member with disability and my family receive help us to plan for the future



1637 responses; 5 missing

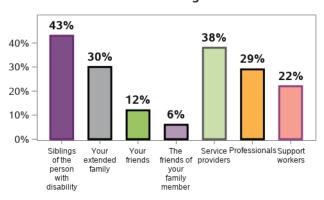
#### Appendix C.1.5 - Families have succession plans

## Have you made plans for when you are no longer able to care for your family member



#### 26757 responses; 1710 missing

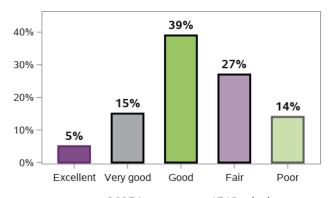
## Have you asked for assistance from any of the following?



10483 responses; 0 missing

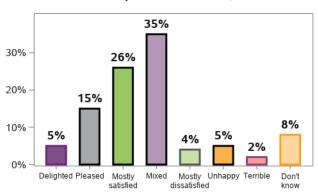
#### Appendix C.1.6 - Families enjoy health and wellbeing

#### In general, my health is



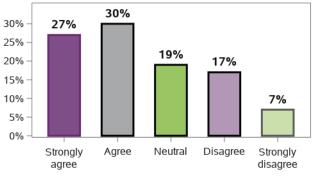
26954 responses; 1513 missing

## Thinking about what happened last year and what I expect for the future, I feel



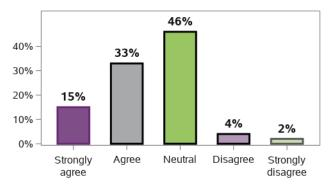
1641 responses; 1 missing

#### I feel that having a family member with a disability has made it more difficult for me to meet the everyday costs of living



1641 responses; 1 missing

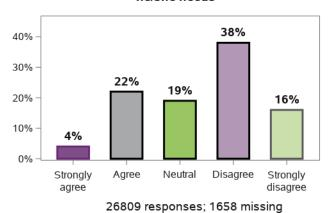
## I feel more confident about the future of my family member with disability under the NDIS



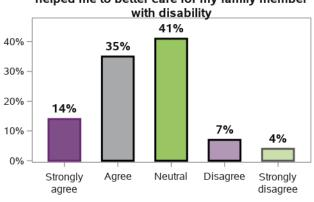
1641 responses; 1 missing

#### Appendix C.1.6 - Families enjoy health and wellbeing (continued)

## I feel that my family member gets the support he/she needs

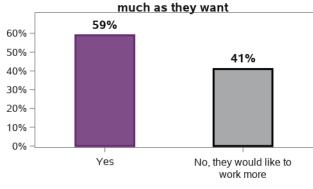


## I feel that the services and supports have helped me to better care for my family member



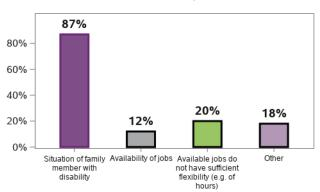
1641 responses; 1 missing

#### Family who provide informal care to my family member with disability are able to work as



25589 responses; 2878 missing

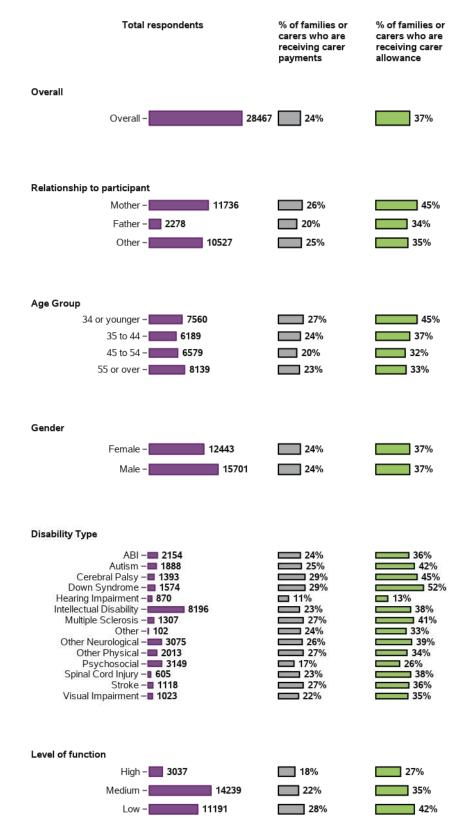
## The barriers to working more are (choose one or more)



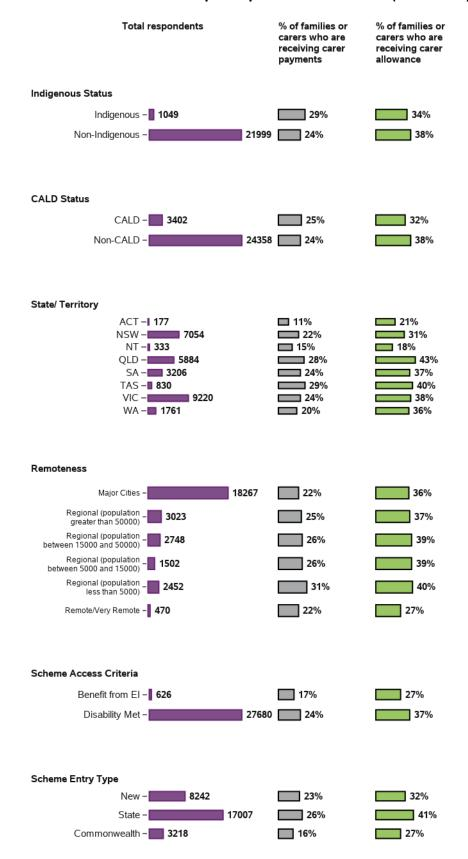
10586 responses; 0 missing

## Appendix C.2 - Baseline indicators for SF and LF - participant characteristics

#### Appendix C.2.1 - Government benefits

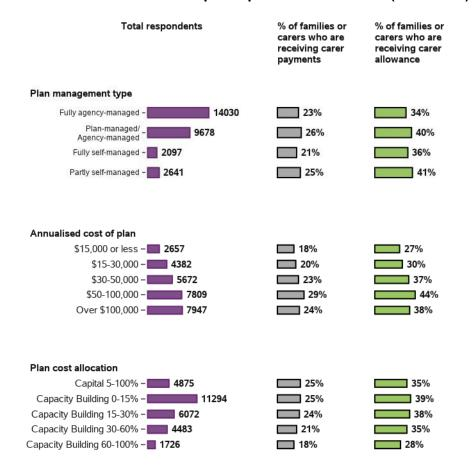


#### Appendix C.2.1 - Government benefits



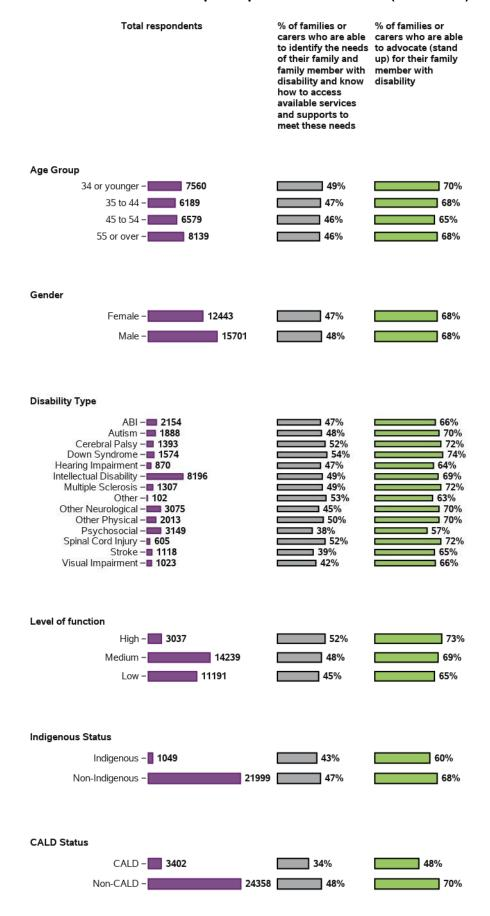
#### Appendix C.2.1 - Government benefits

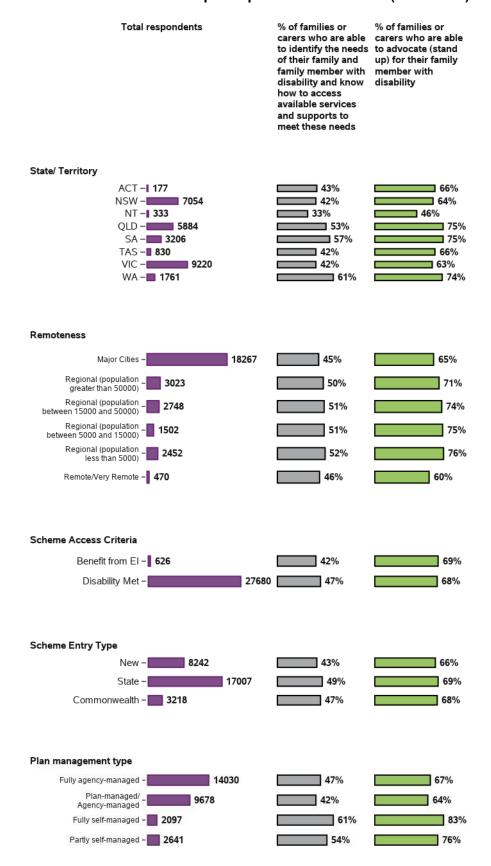
#### Baseline indicators for SF - participant characteristics (continued)



#### Appendix C.2.2 - Rights and advocacy





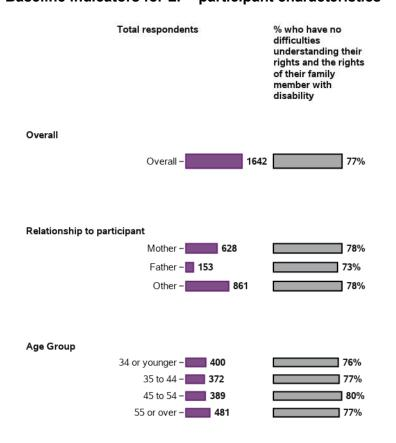


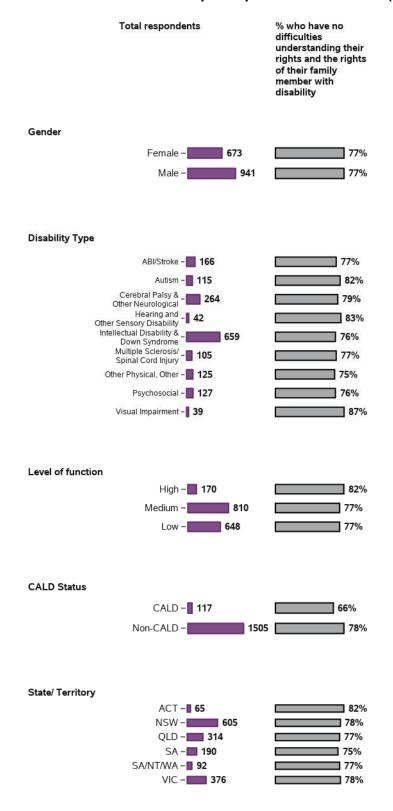
#### Baseline indicators for SF - participant characteristics (continued)

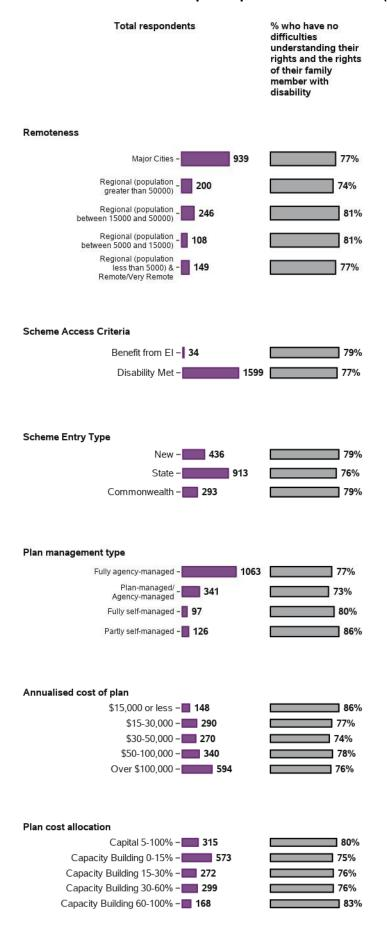


#### Appendix C.2.2 - Rights and advocacy

#### Baseline indicators for LF - participant characteristics



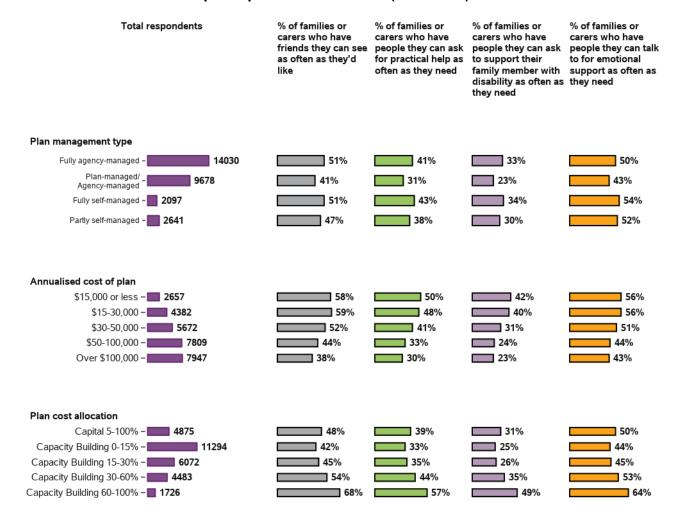




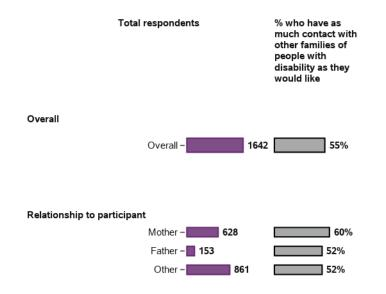


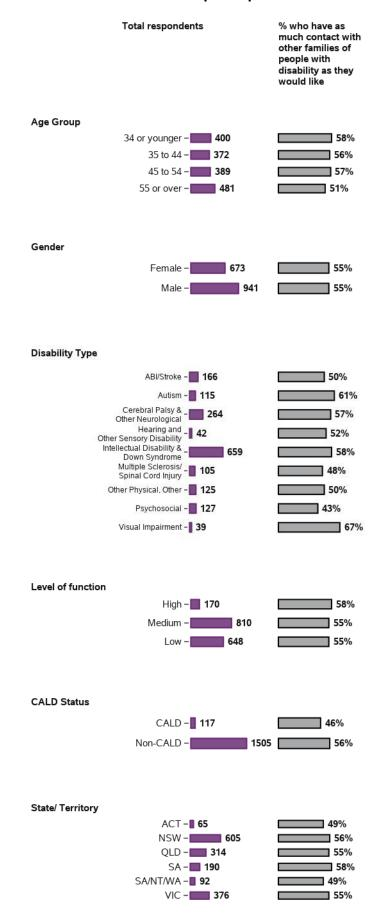


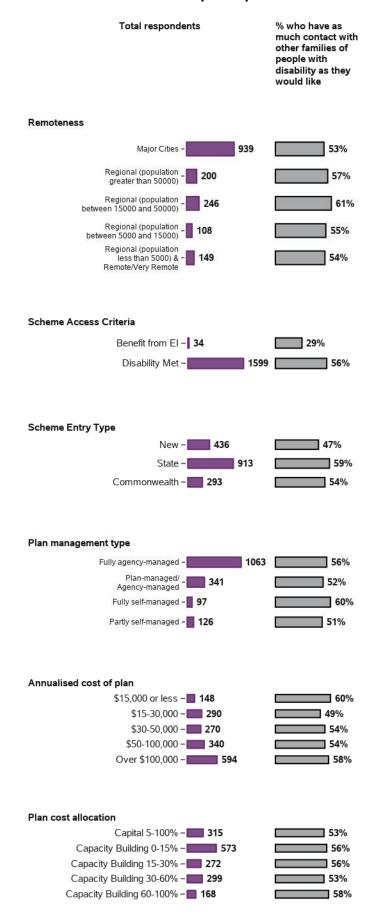
#### Baseline indicators for SF - participant characteristics (continued)

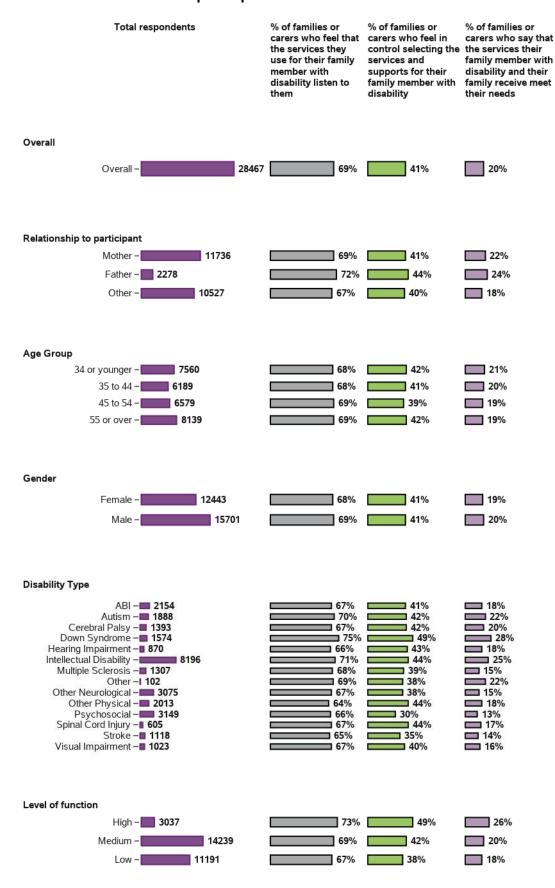


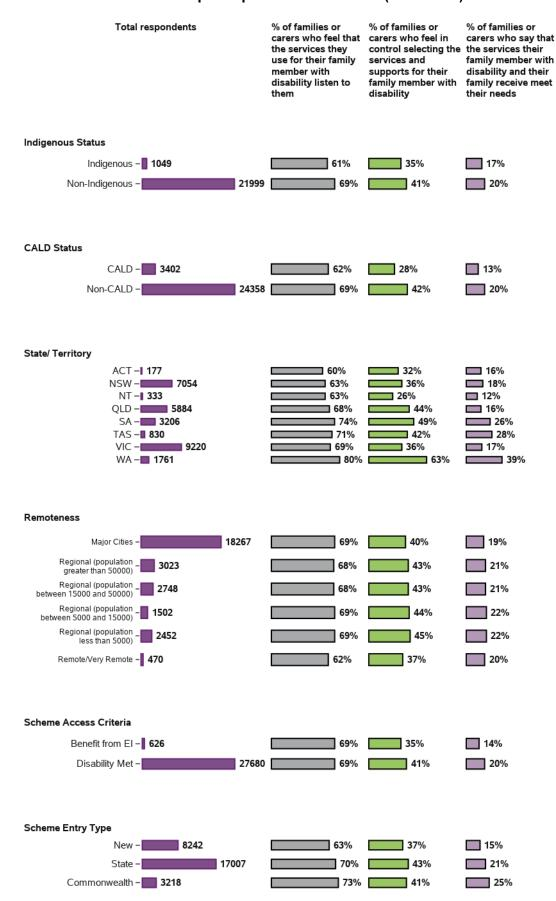
# Appendix C.2.3 - Families feel supported Baseline indicators for LF - participant characteristics



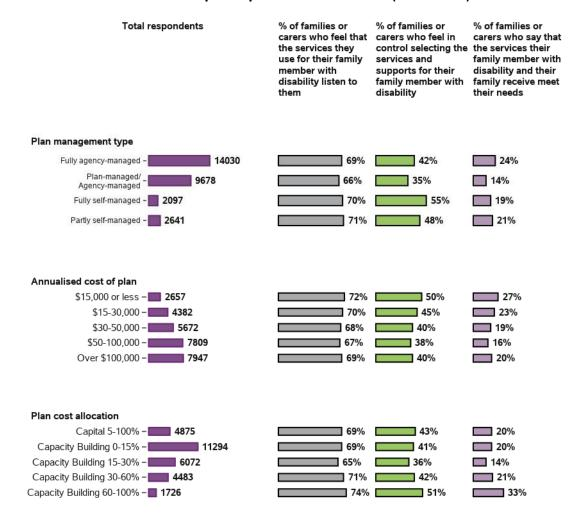






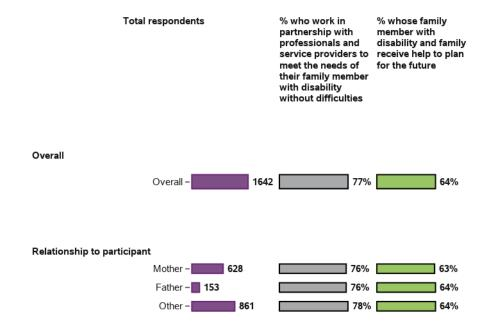


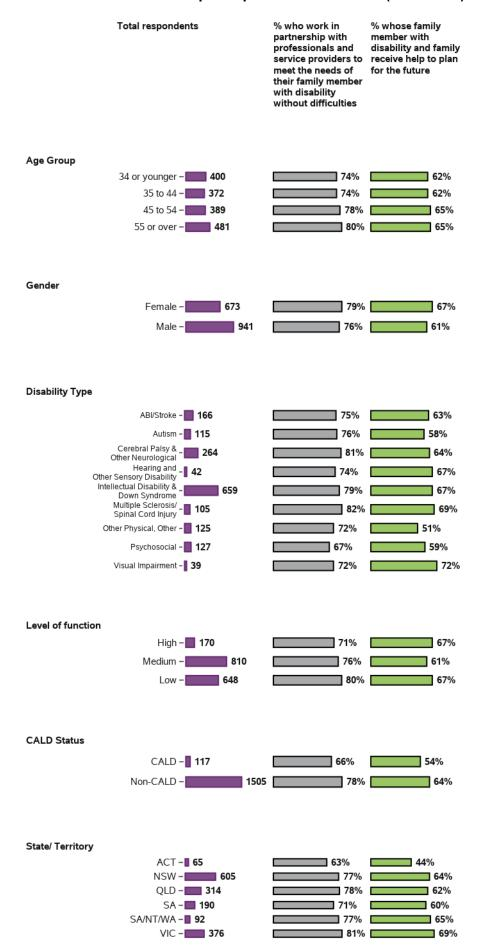
#### Baseline indicators for SF - participant characteristics (continued)

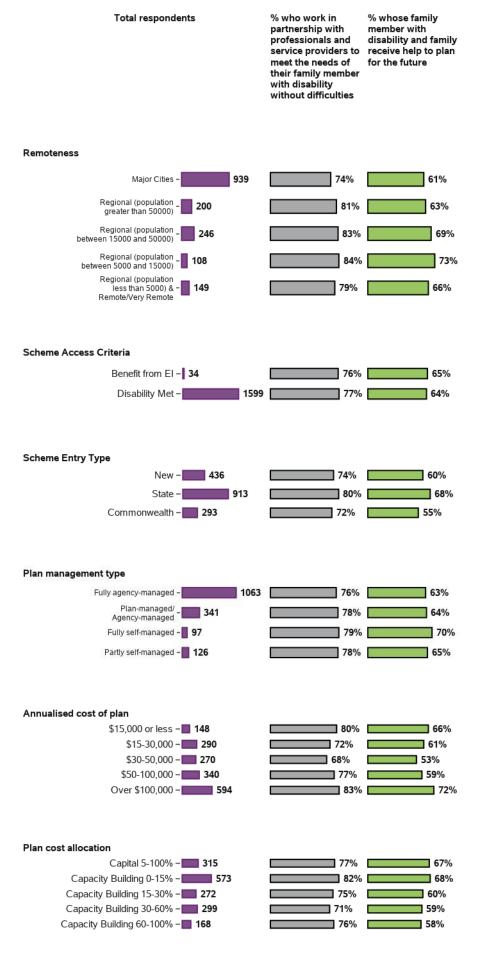


#### Appendix C.2.4 - Access to services

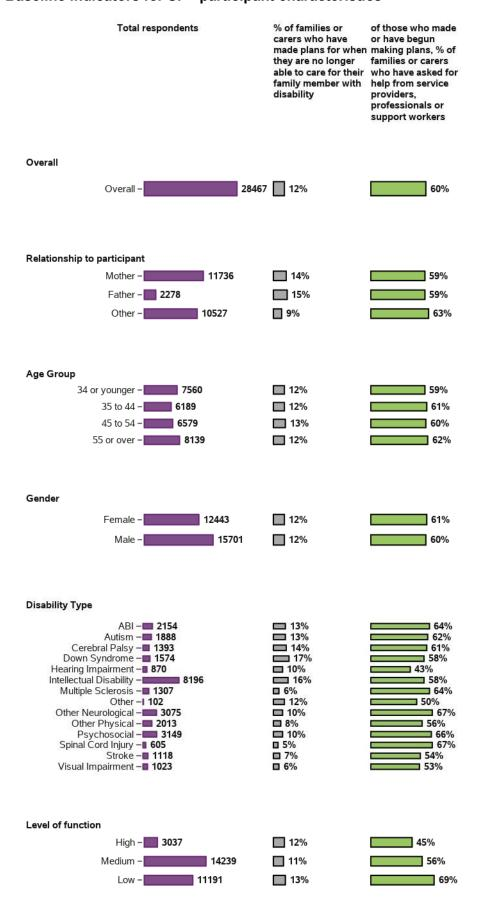
#### Baseline indicators for LF - participant characteristics



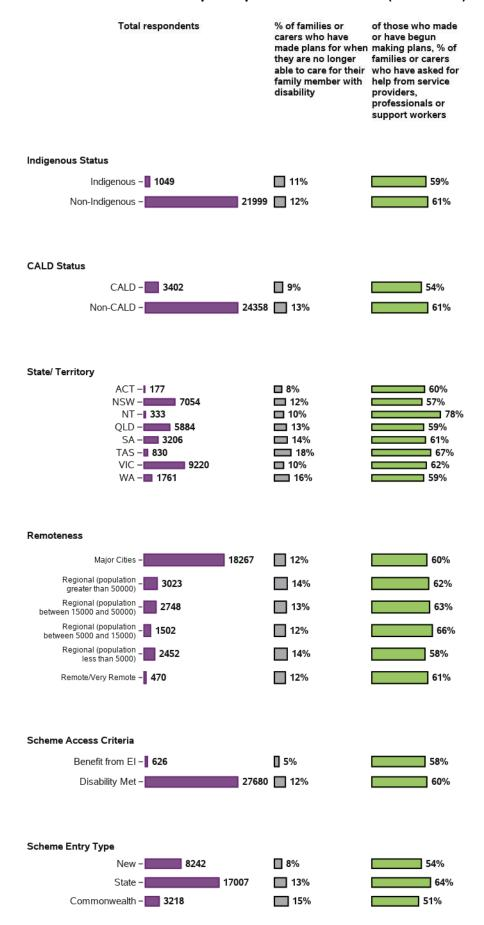




#### Appendix C.2.5 - Families have succession plans Baseline indicators for SF - participant characteristics

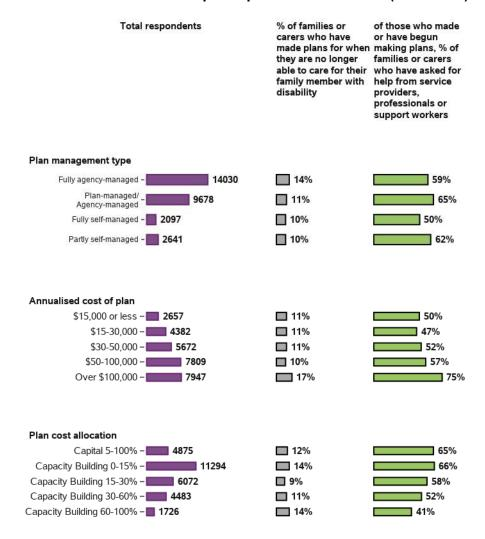


#### Appendix C.2.5 - Families have succession plans

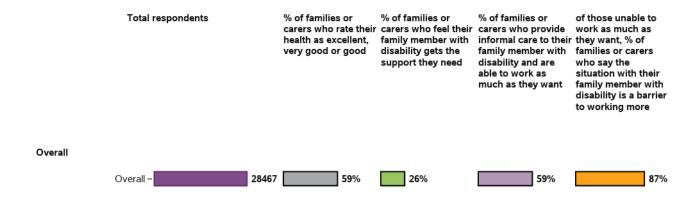


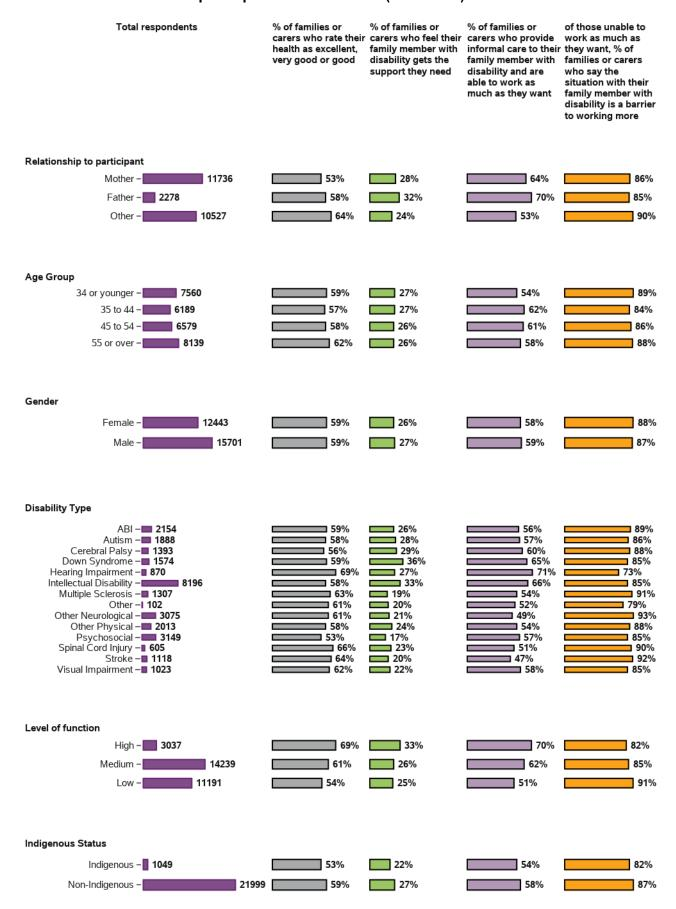
#### Appendix C.2.5 - Families have succession plans

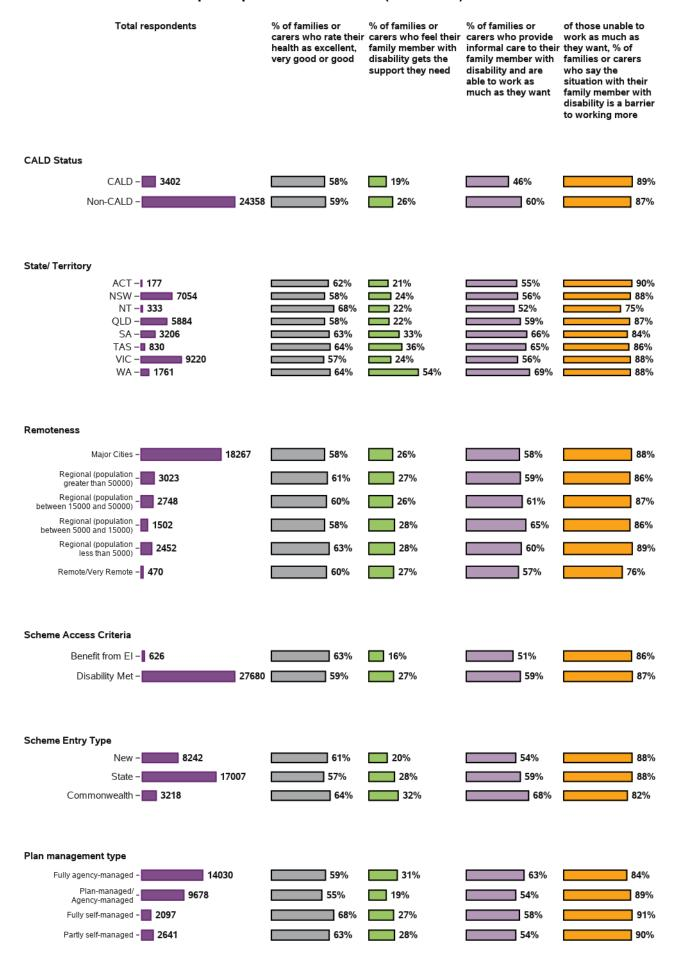
#### Baseline indicators for SF - participant characteristics (continued)



# Appendix C.2.6 - Families enjoy health and wellbeing Baseline indicators for SF - participant characteristics



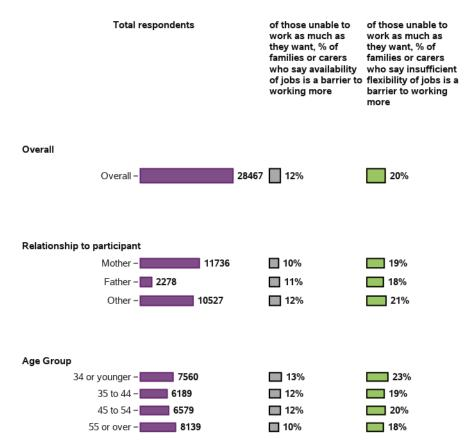


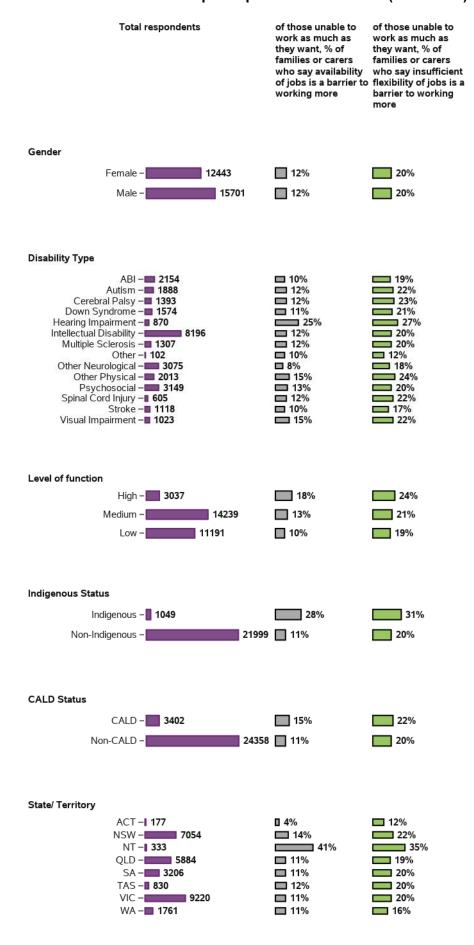


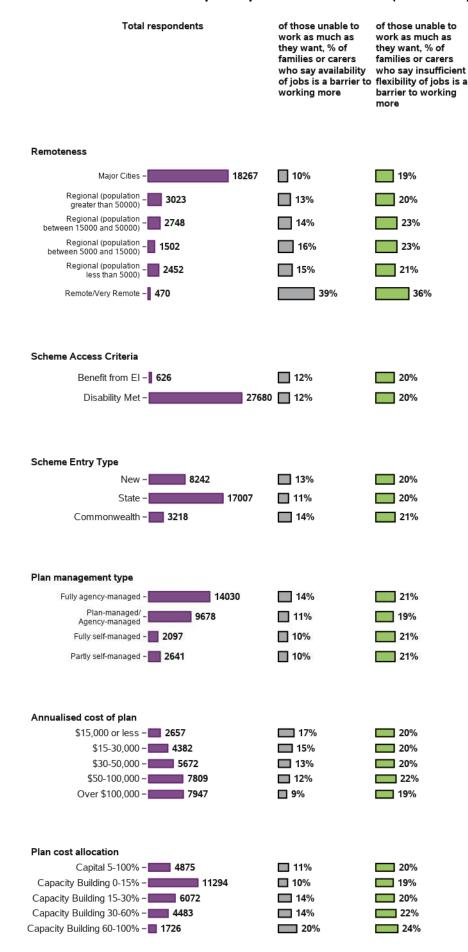
#### Baseline indicators for SF - participant characteristics (continued)



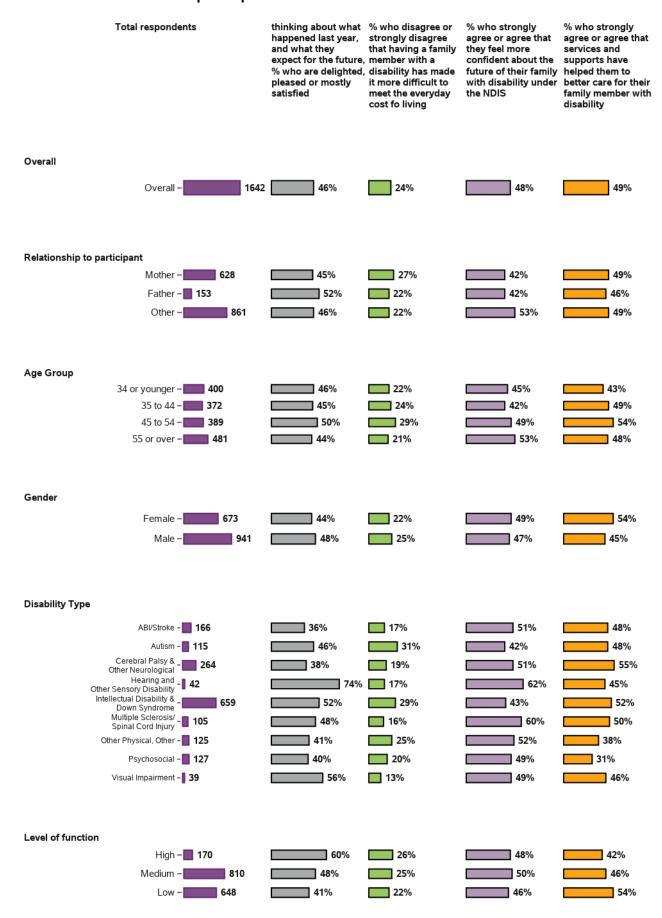
#### Appendix C.2.6 - Families enjoy health and wellbeing



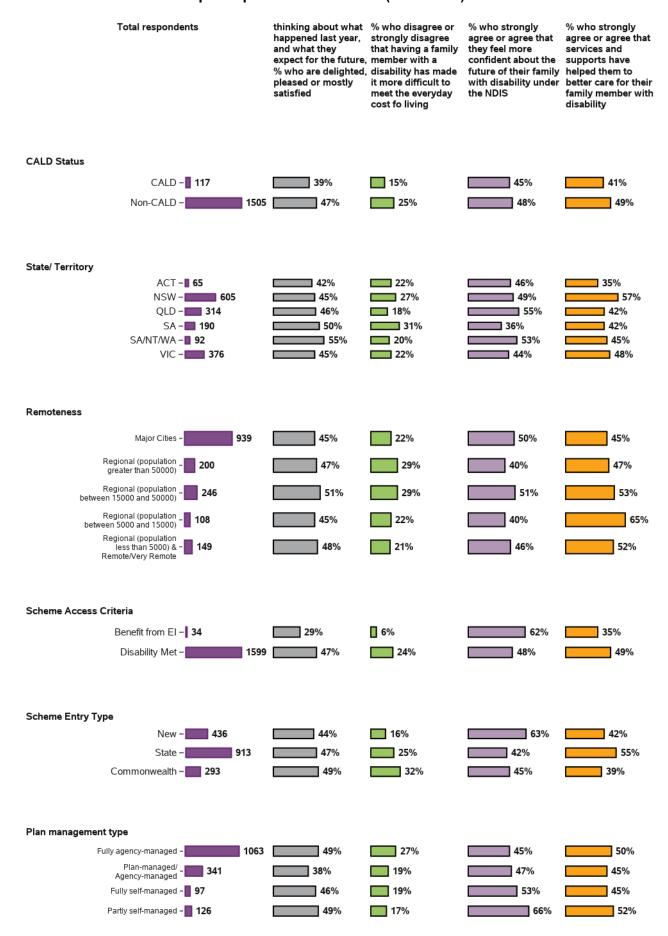




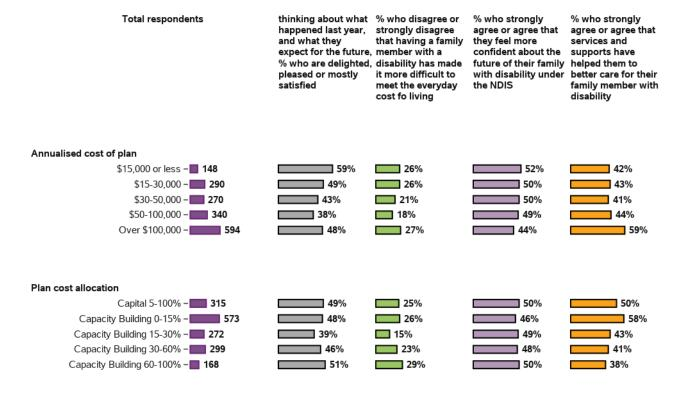
#### Baseline indicators for LF - participant characteristics



#### Baseline indicators for LF - participant characteristics (continued)



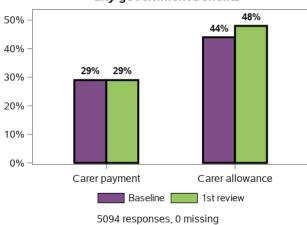
#### **Baseline indicators for LF - participant characteristics (continued)**



### Appendix C.3 - Longitudinal indicators for SF and LF from baseline to 1st review - aggregate

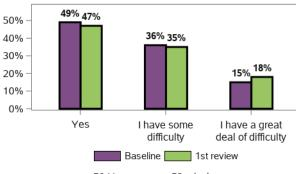
#### Appendix C.3.1 - Government benefits

#### Please specify whether you currently receive any government benefits



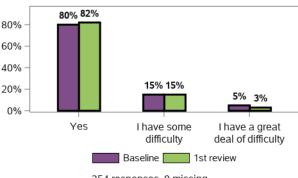
#### Appendix C.3.2 - Rights and advocacy

I am able to identify the needs of my family member with disability and my family and know how to access available services and supports to meet those needs



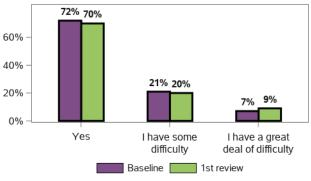
5041 responses, 53 missing

I understand my rights and the rights of my family member with disability



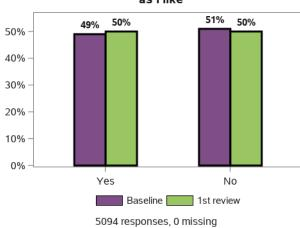
354 responses, 0 missing

I am able to advocate (stand up) for my family member: I am able to speak up if we have issues or problems with accessing supports

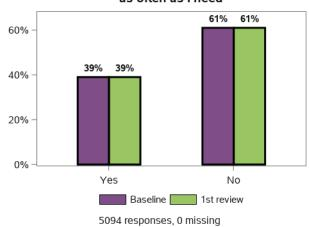


5031 responses, 63 missing

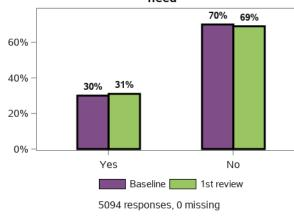
### I have friends and family that I see as often as I like



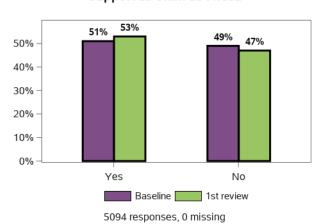
### I have people who I can ask for practical help as often as I need



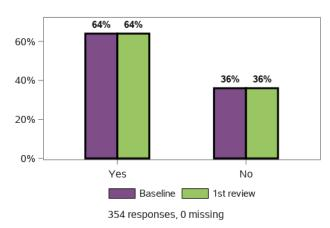
#### I have people who I can ask to support my family member with disability as often as I need



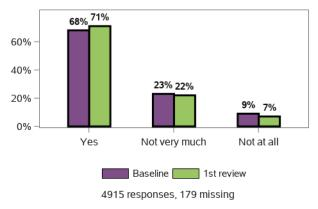
#### I have people who I can ask for emotional support as often as I need



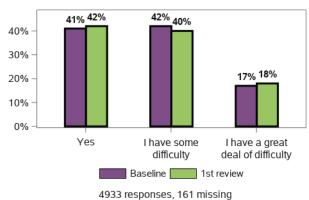
### I have as much contact with other families of people with disability as I would like



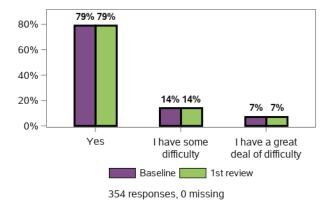
### I feel that the services my family member with disability and my family use listen to me



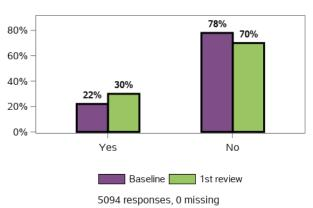
#### I feel in control in selecting services and supports that meet the needs of my family member with disability and my family



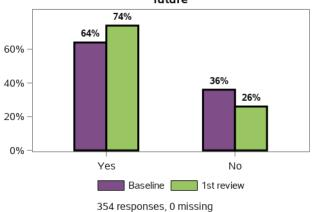
#### I work in partnership with professionals and service providers to meet the needs of my family member with disability



# The services my family member with disability and my family receive meet our needs

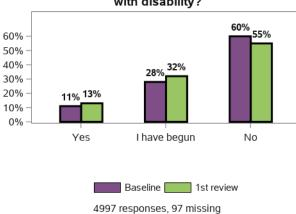


# The services my family member with disability and my family receive help us to plan for the future

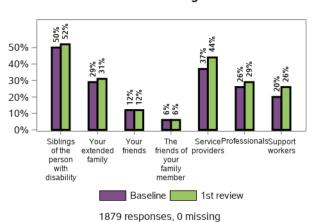


#### Appendix C.3.5 - Families have succession plans

# Have you made plans for when you are no longer able to care for your family member with disability?

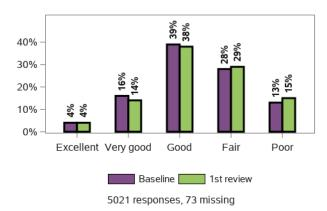


### Have you asked for assistance from any of the following?

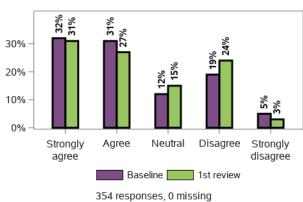


### Appendix C.3.6 - Families enjoy health and wellbeing

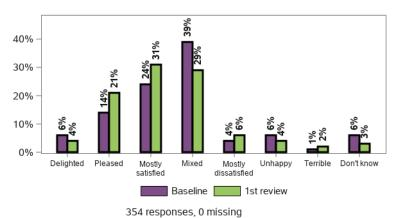
In general, my health is



I feel that having a family member with a disability has made it more difficult for me to meet the everyday costs of living

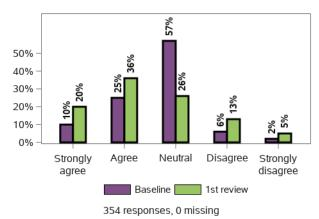


Thinking about what happened last year and what I expect for the future, I feel

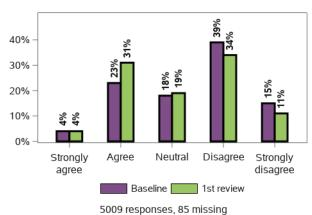


#### Appendix C.3.6 - Families enjoy health and wellbeing (continued)

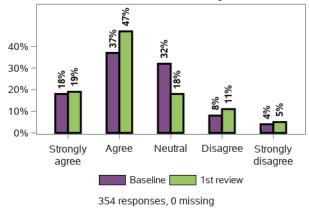
### I feel more confident about the future of my family member with disability under the NDIS



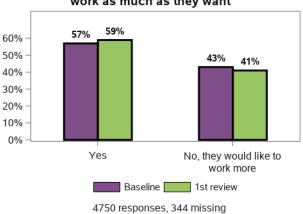
### I feel that my family member gets the support he/she needs



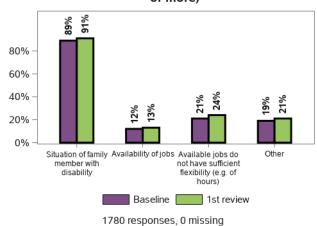
#### I feel that the services and supports have helped me to better care for my family member with disability



# Family who provide informal care to my family member with disability are able to work as much as they want

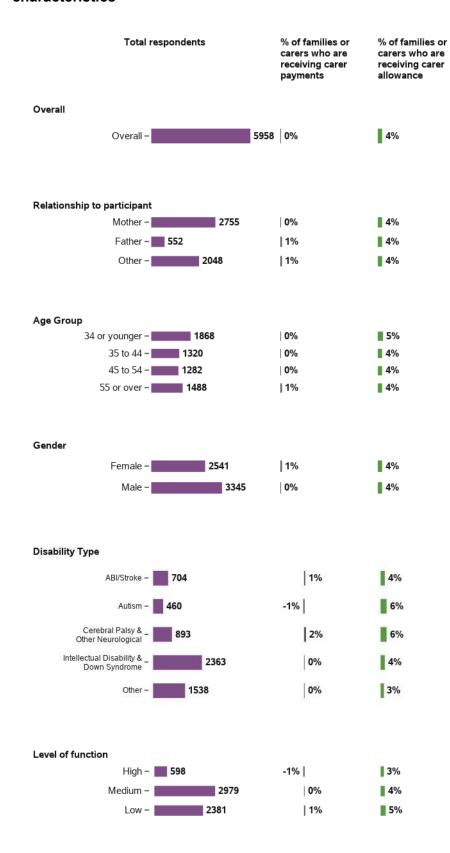


### The barriers to working more are (choose one or more)

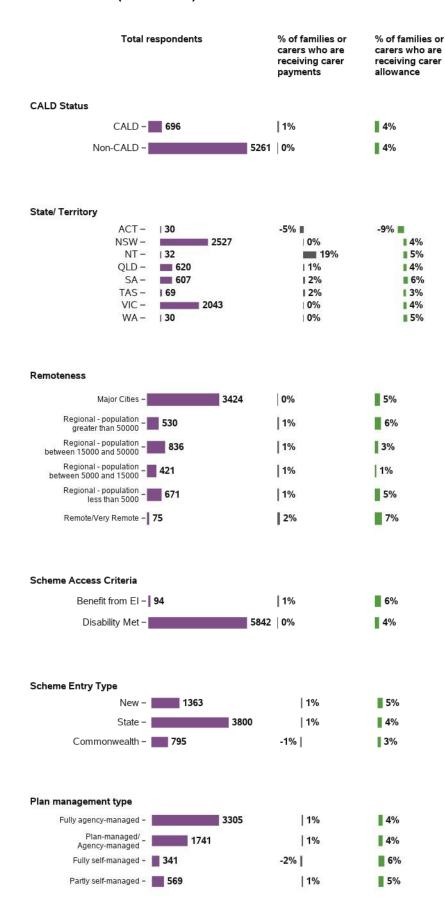


# Appendix C.4 - Longitudinal change in indicators for SF and LF from baseline to 1st review - participant characteristics

#### Appendix C.4.1 - Government benefits



#### Appendix C.4.1 - Government benefits



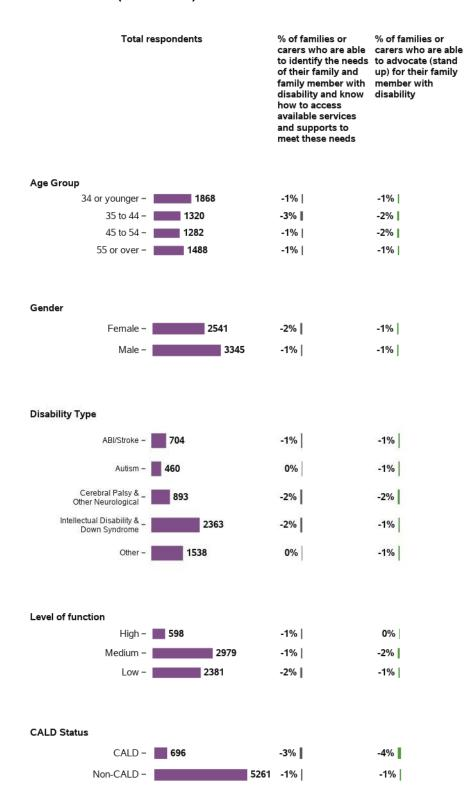
#### Appendix C.4.1 - Government benefits

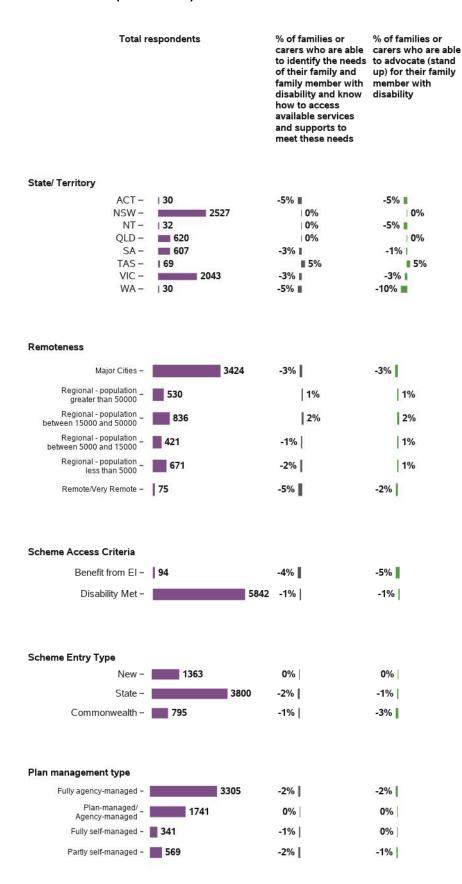
## Longitudinal change in indicators for SF from baseline to 1st review - participant characteristics (continued)

Total respondents	% of families or carers who are receiving carer payments	% of families or carers who are receiving carer allowance	
Annualised cost of plan			
\$15,000 or less - <b>356</b>	-2%	1%	
\$15-30,000 <b>- 1036</b>	-1%	<b>4</b> %	
\$30-50,000 - 1287	1%	<b>5</b> %	
\$50-100,000 - 1843	1%	<b>4</b> %	
Over \$100,000 - 1436	2%	■ 5%	
Plan cost allocation			
Capital 5-100% - 1117	1%	<b>4</b> %	
Capacity Building 0-15% – 2244	1%	<b>4</b> %	
Capacity Building 15-30% – 1200	<b>  2</b> %	<b>5</b> %	
Capacity Building 30-60% – 1016	-2%	<b>4</b> %	
Capacity Building 60-100% - ■ 379	-2%	<b>■ 2</b> %	
Plan utilisation			
below 20% – 906	0%	■ 3%	
20 - 40% - 1352	1%	<b>4</b> %	
40 - 60% <b>- 1597</b>	0%	<b>4</b> %	
60 - 80% - 1331	0%	<b>5</b> %	
80% and over – <b>770</b>	1%	<b>6</b> %	

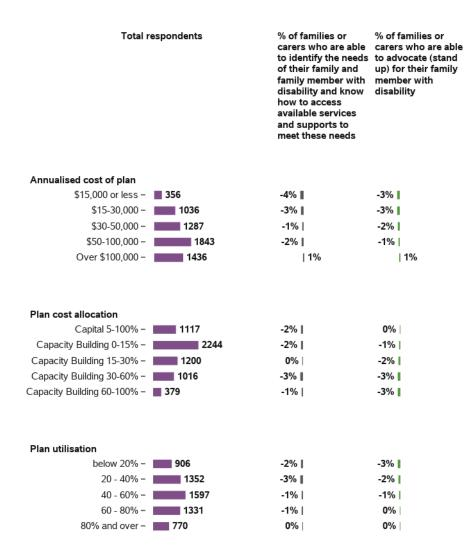
### Appendix C.4.2 - Rights and advocacy



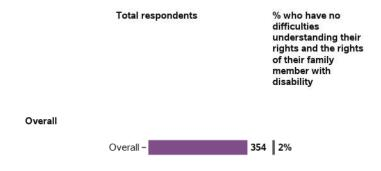


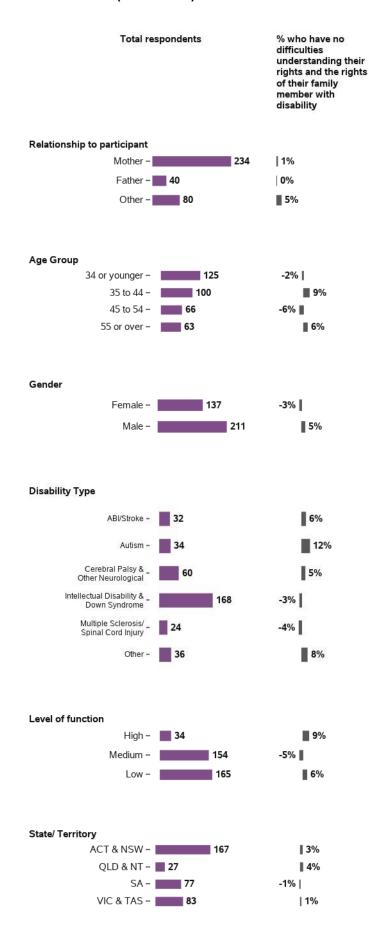


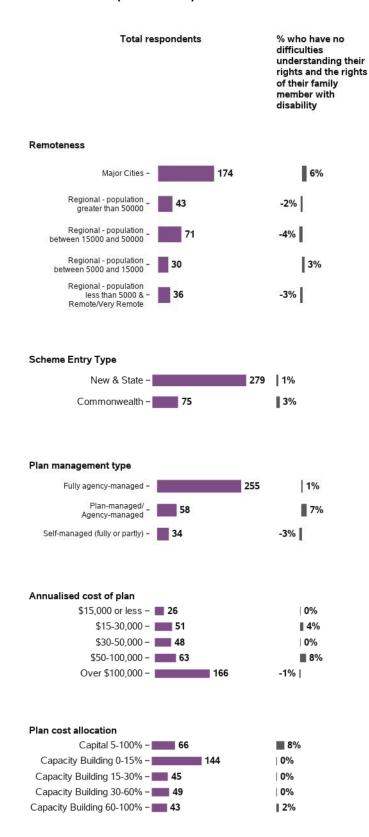
### Longitudinal change in indicators for SF from baseline to 1st review - participant characteristics (continued)



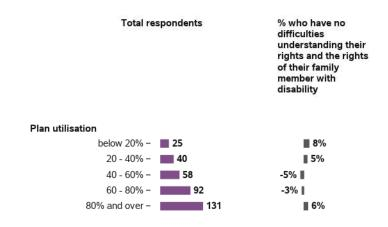
#### Appendix C.4.2 - Rights and advocacy



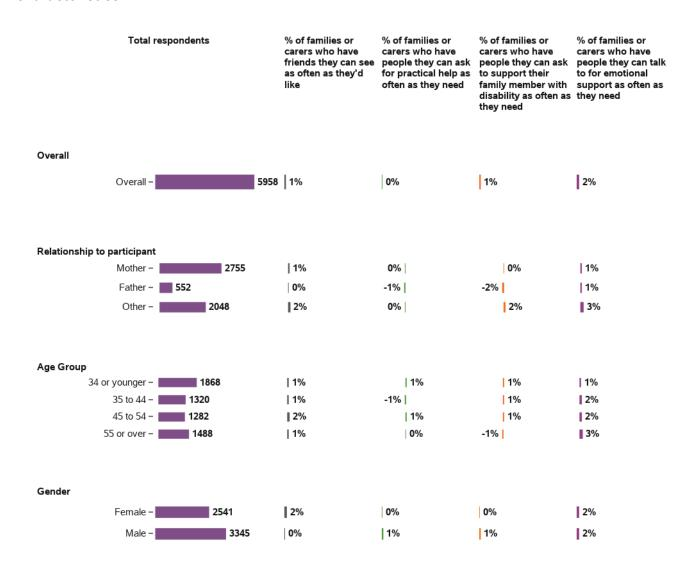


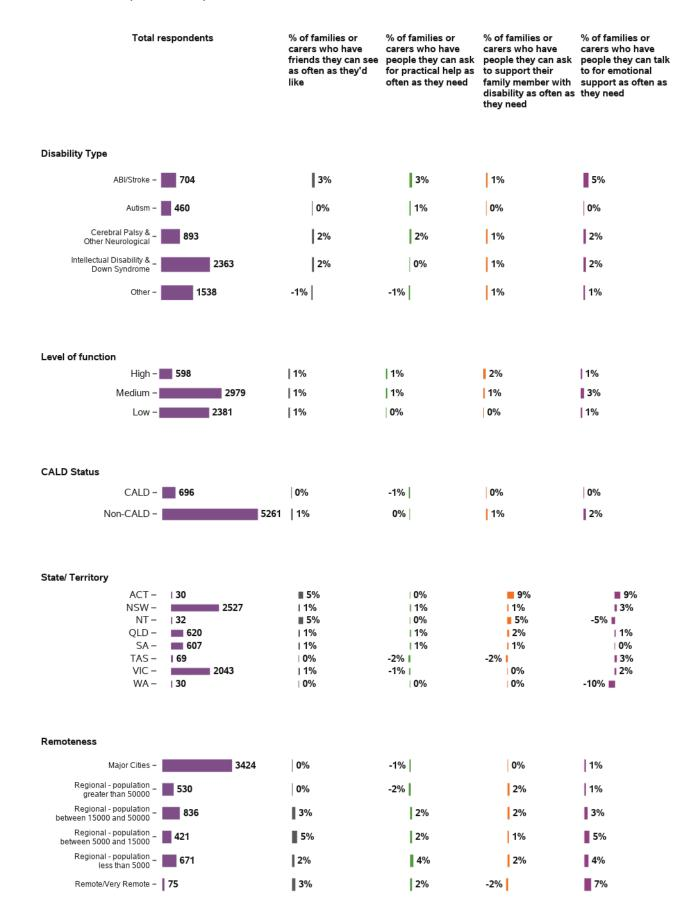


### Longitudinal change in indicators for LF from baseline to 1st review - participant characteristics (continued)

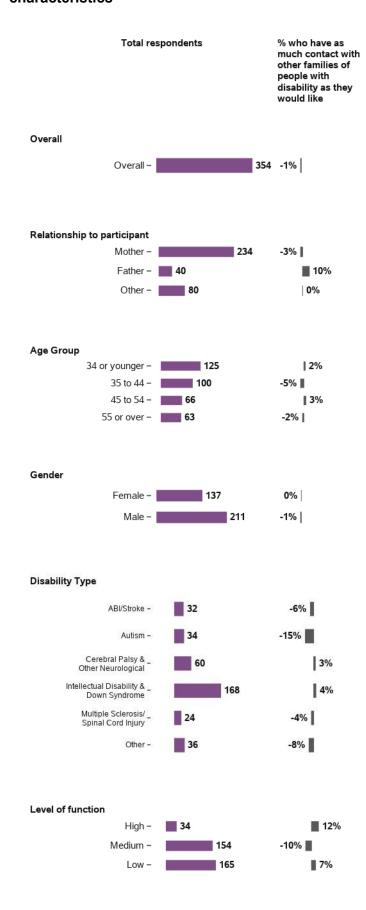


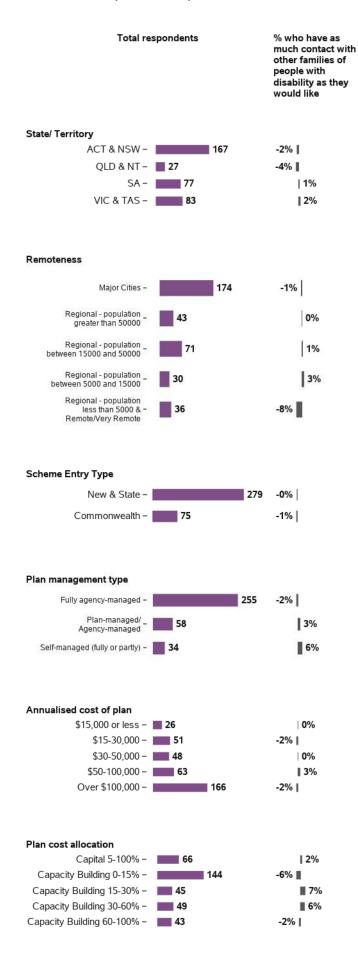
#### Appendix C.4.3 - Families feel supported



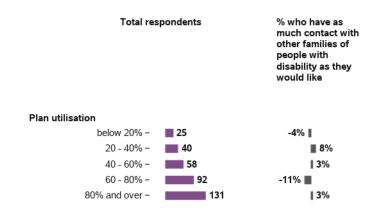


Total re	espondents	% of families or carers who have friends they can see as often as they'd like	% of families or carers who have people they can ask for practical help as often as they need	% of families or carers who have people they can ask to support their family member with disability as often as they need	
Scheme Access Criteria					
Benefit from EI -	94	8%	0%	3%	6%
Disability Met −	5842	1%	0%	1%	2%
Scheme Entry Type					
New -	1363	0%	-1%	0%	1%
State -	3800	1%	0%	1%	2%
Commonwealth -	795	2%	1%	1%	2%
Plan management type					
Fully agency-managed =	3305	1%	0%	0%	2%
Plan-managed/ _   Agency-managed	1741	2%	2%	1%	2%
Fully self-managed =	341	▮3%	1%	4%	■ 4%
Partly self-managed -	_	0%	-1%	-1%	1%
Annualised cost of plan					
\$15,000 or less -		-2%	-4%	-3%	0%
\$15-30,000 =	1036	-1%	-1%	-1%	-1%
\$30-50,000 -	1287	1%	-2%	0%	1 2%
\$50-100,000 - Over \$100,000 -	1436	1%   3%	1% <b>∥</b> 3%	1% <mark> </mark> 3%	2%   4%
Plan cost allocation					
Capital 5-100% -	1117	1%	0%	1%	1%
Capacity Building 0-15% -		2%	2%	1%	■ 3%
Capacity Building 15-30% -		<b>1</b> %	0%	1%	2%
Capacity Building 30-60% -		-2%	-3%	-2%	0%
Capacity Building 60-100% -	■ 379	<b>■ 4</b> %	0%	2%	1%
Plan utilisation					
below 20% – I	906	0%	-1%	-1%	<b>■ 2</b> %
20 - 40% -	1352	▮ 2%	1%	2%	■ 3%
40 - 60% -	1597	1%	-1%	0%	1%
60 - 80% -	1331	▮ 2%	0%	0%	<b>■ 2</b> %
80% and over -	770	1%	2%	<b>3</b> %	<b>■ 2</b> %

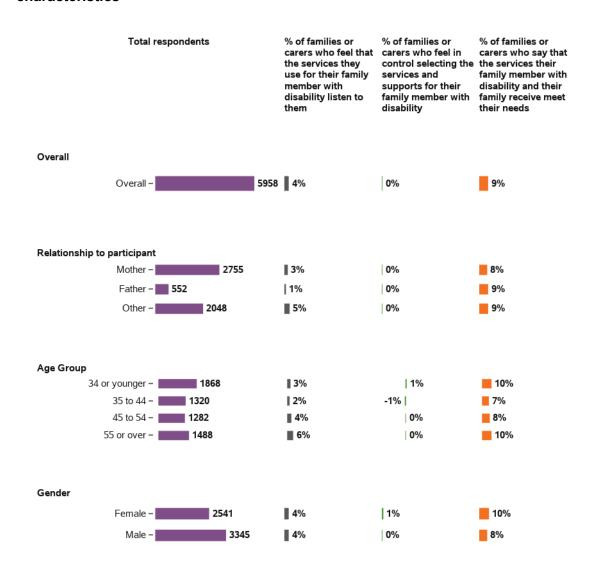


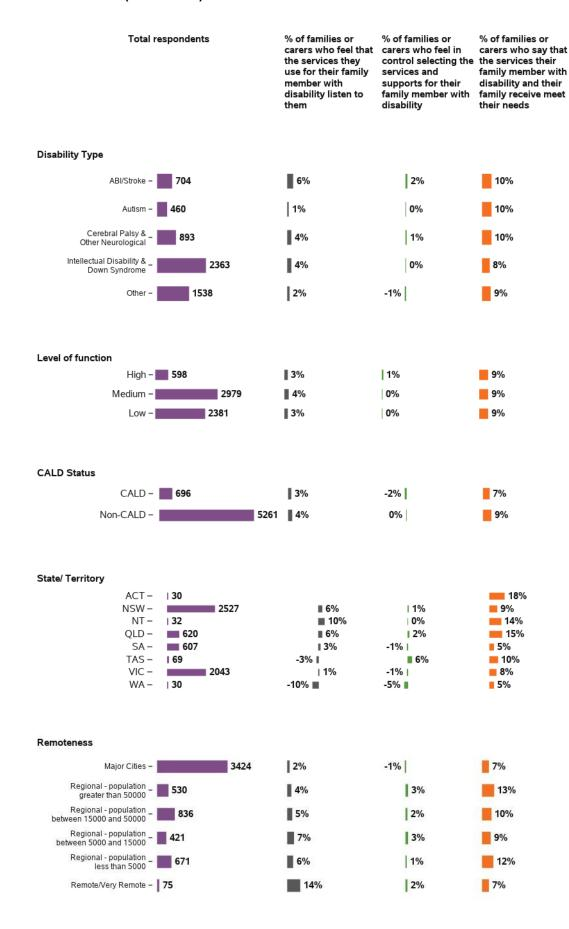


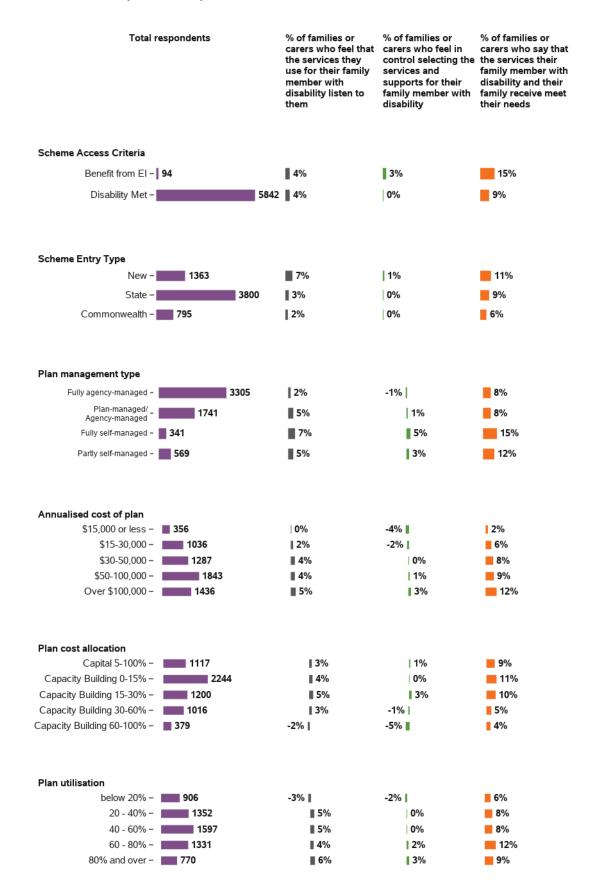
Longitudinal change in indicators for LF from baseline to 1st review - participant characteristics (continued)

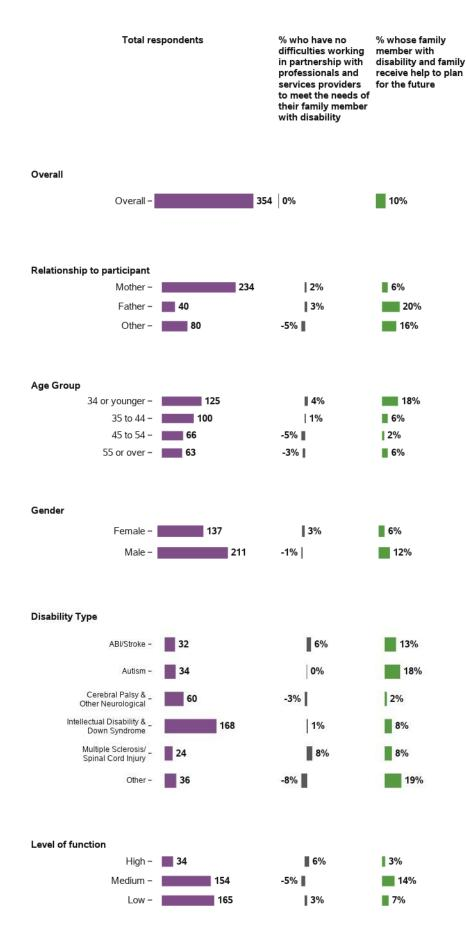


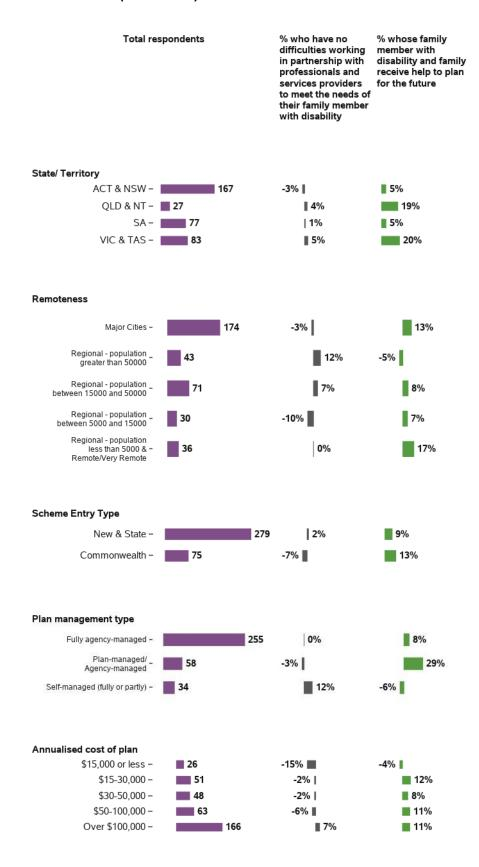
#### Appendix C.4.4 - Access to services



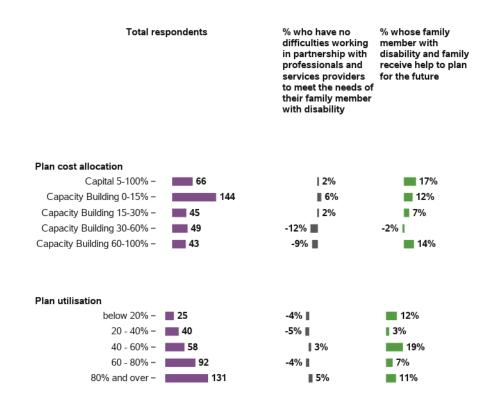




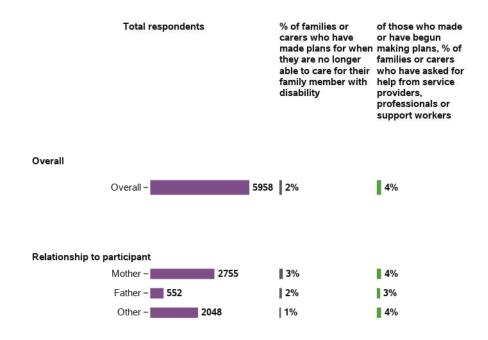




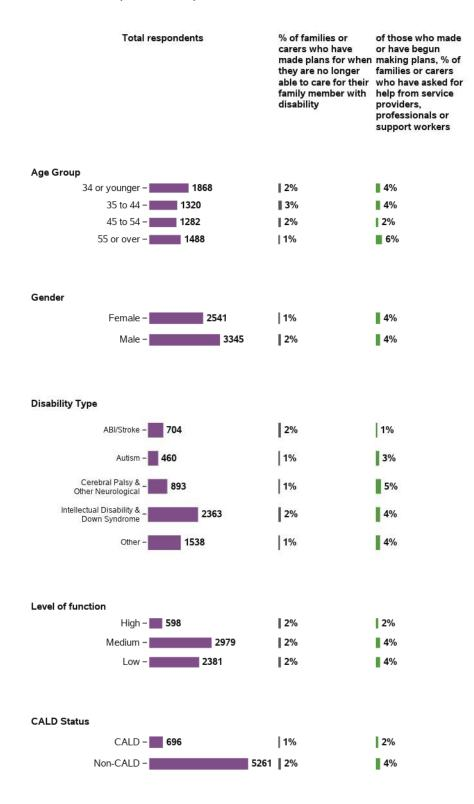
### Longitudinal change in indicators for LF from baseline to 1st review - participant characteristics (continued)



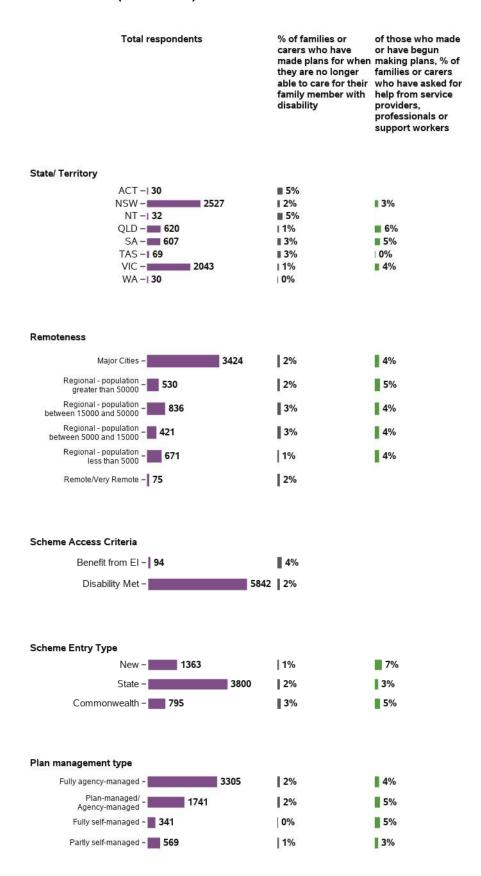
#### Appendix C.4.5 - Families have succession plans



#### Appendix C.4.5 - Families have succession plans

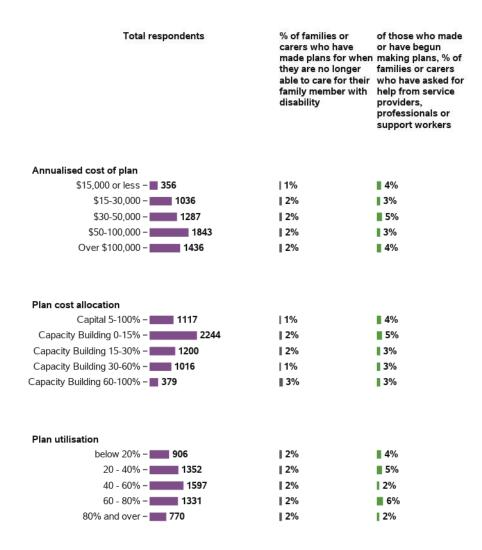


#### Appendix C.4.5 - Families have succession plans

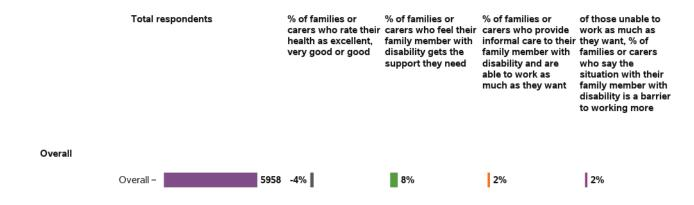


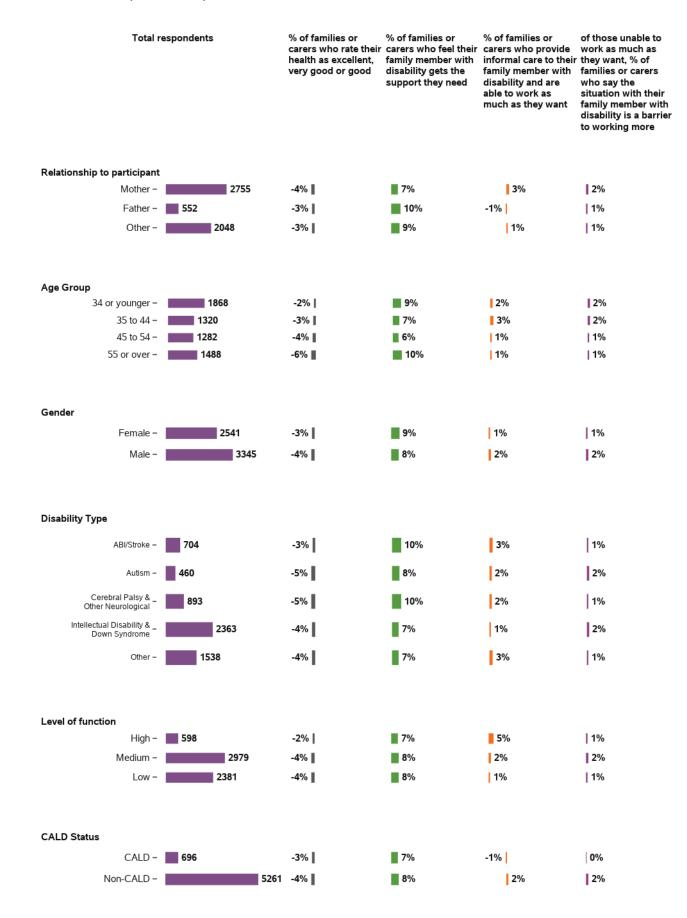
#### Appendix C.4.5 - Families have succession plans

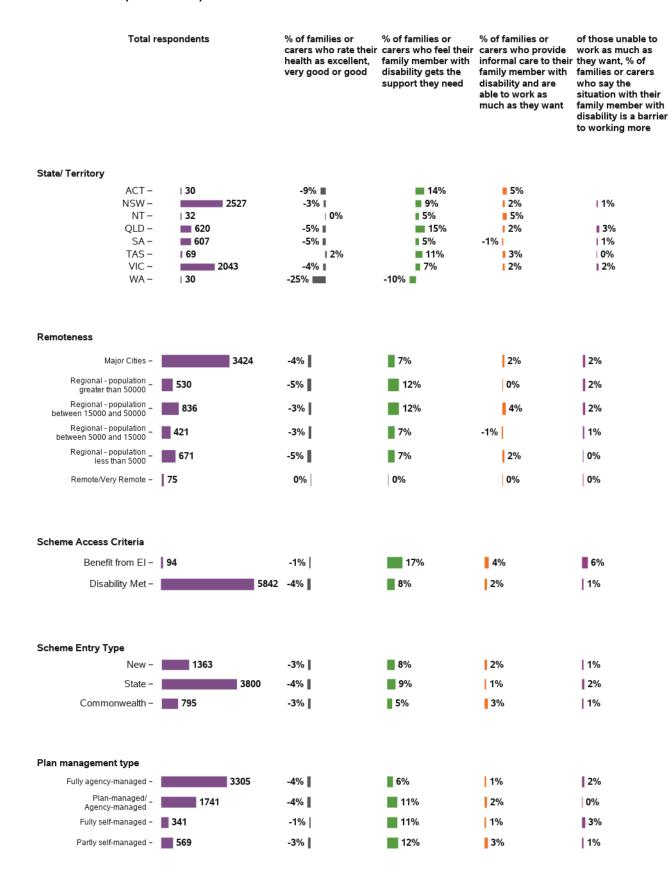
### Longitudinal change in indicators for SF from baseline to 1st review - participant characteristics (continued)



#### Appendix C.4.6 - Families enjoy health and wellbeing



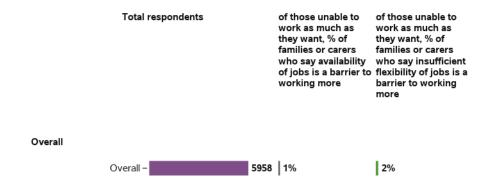


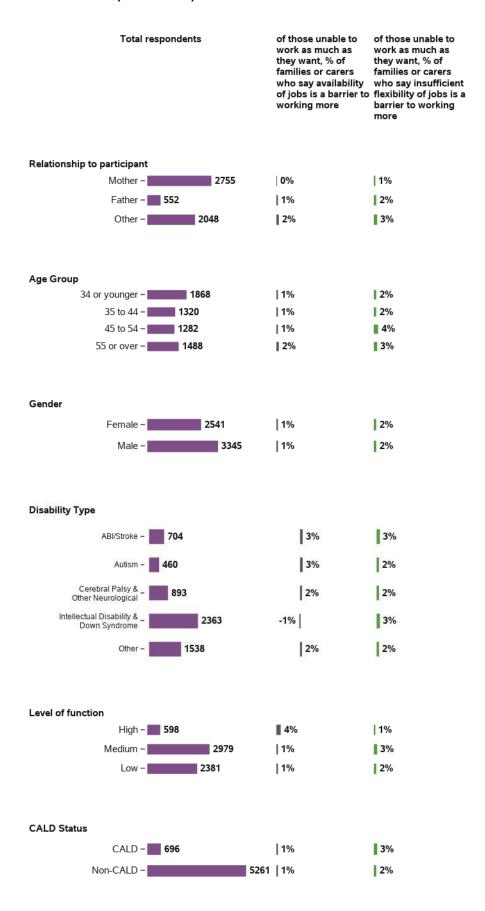


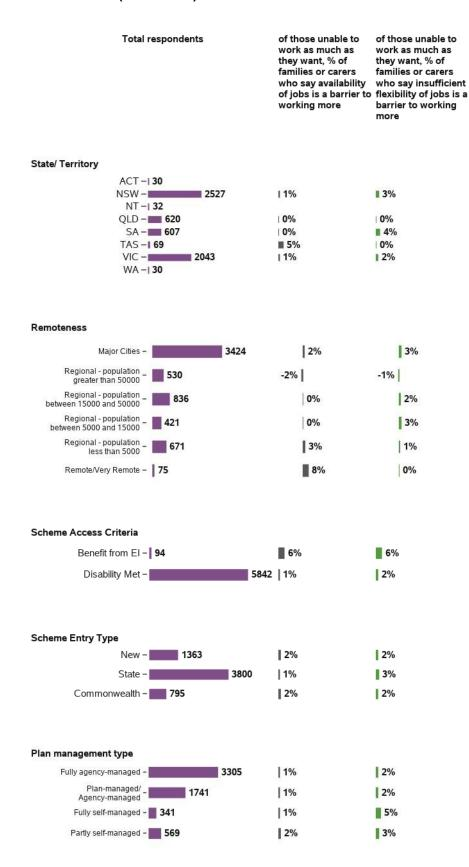
## Longitudinal change in indicators for SF from baseline to 1st review - participant characteristics (continued)

Total re	espondents	% of families or carers who rate their health as excellent, very good or good	% of families or carers who feel their family member with disability gets the support they need	% of families or carers who provide informal care to their family member with disability and are able to work as much as they want	of those unable to work as much as they want, % of families or carers who say the situation with their family member with disability is a barrier to working more
Annualised cost of plan					
\$15,000 or less –	■ 356	<b>-7%</b> ■	-3% ▮	2%	2%
\$15-30,000 -	1036	-5% ▮	■ 4%	2%	2%
\$30-50,000 -	1287	-5% ▮	<b>8</b> %	1%	2%
\$50-100,000 -	1843	-3% ▮	<b>10</b> %	1%	1%
Over \$100,000 -	1436	-2%	<b>12</b> %	3%	1%
Plan cost allocation					
Capital 5-100% -	1117	-5% ▮	<b>7</b> %	0%	1%
Capacity Building 0-15% -	2244	-3% ∥	<b>10</b> %	1%	▮ 2%
Capacity Building 15-30% -	1200	-2%	<b>10</b> %	<b>3</b> %	1%
Capacity Building 30-60% -	1016	-6% ■	■ 6%	<b>3</b> %	0%
Capacity Building 60-100% –	■ 379	-5% ▮	-1%	<mark> </mark> 1%	■ 8%
Plan utilisation					
below 20% -	906	-5% ▮	1%	2%	▮ 2%
20 - 40% -	1352	-3% ∥	9%	2%	1%
40 - 60% -	1597	-4% ▮	9%	0%	0%
60 - 80% -	1331	-3% ▮	<b>11</b> %	3%	2%
80% and over –	770	-6% ■	9%	1%	■ 3%

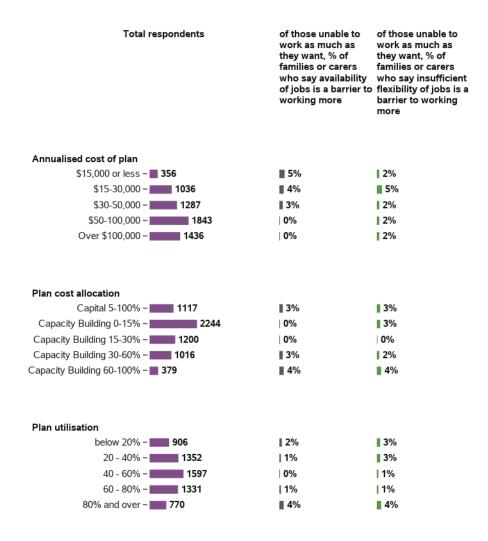
#### Appendix C.4.6 - Families enjoy health and wellbeing



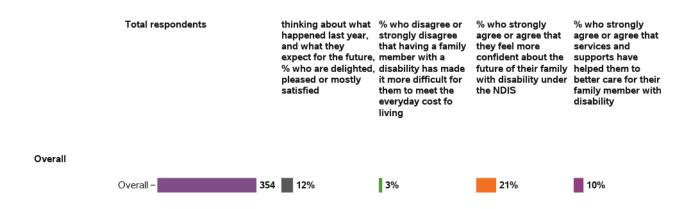


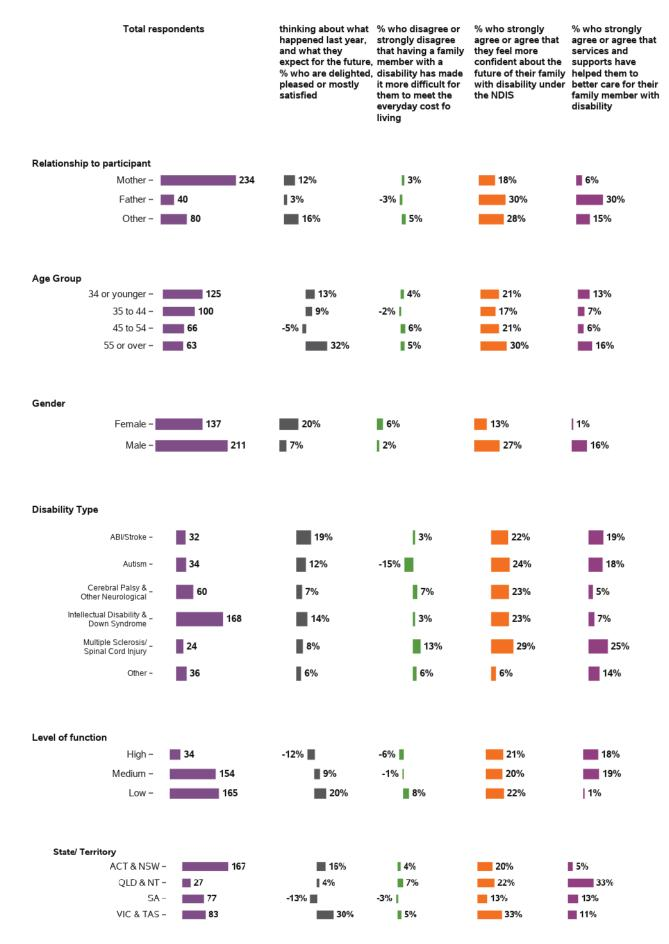


### Longitudinal change in indicators for SF from baseline to 1st review - participant characteristics (continued)



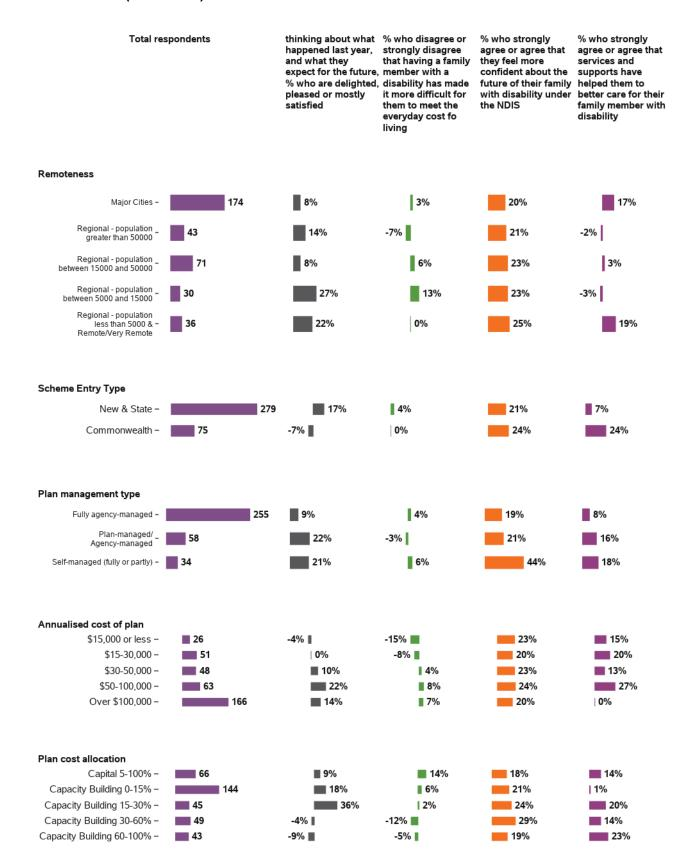
#### Appendix C.4.6 - Families enjoy health and wellbeing





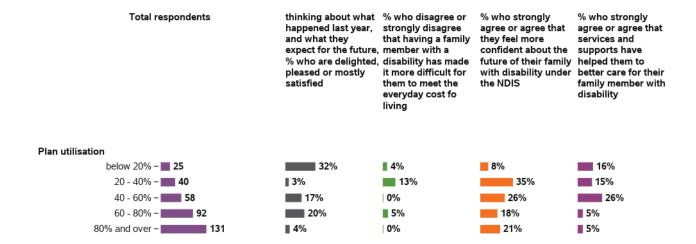
#### Appendix C.4.6 - Families enjoy health and wellbeing

# Longitudinal change in indicators for LF from baseline to 1st review - participant characteristics (continued)



#### Appendix C.4.6 - Families enjoy health and wellbeing

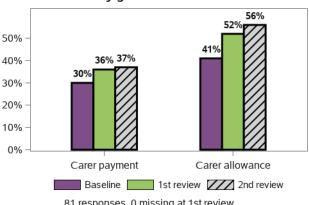
# Longitudinal change in indicators for LF from baseline to 1st review - participant characteristics (continued)



### Appendix C.5 - Longitudinal indicators for SF and LF from baseline to 2nd review - aggregate

#### Appendix C.5.1 - Government benefits

#### Please specify whether you currently receive any government benefits

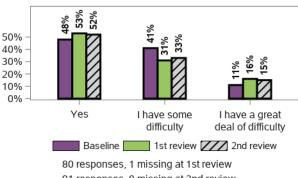


81 responses, 0 missing at 1st review

91 responses, 0 missing at 2nd review

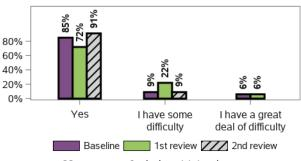
#### Appendix C.5.2 - Rights and advocacy

I am able to identify the needs of my family member with disability and my family and know how to access available services and supports to meet those needs



91 responses, 0 missing at 2nd review

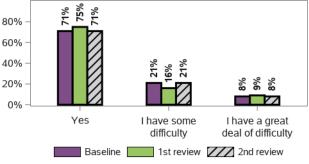
I understand my rights and the rights of my family member with disability



32 responses, 0 missing at 1st review

33 responses, 0 missing at 2nd review

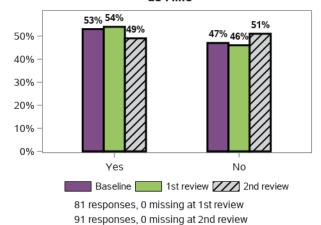
I am able to advocate (stand up) for my family member: I am able to speak up if we have issues or problems with accessing supports



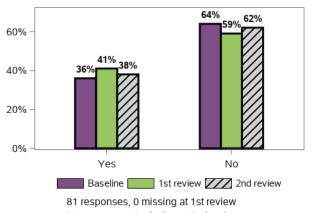
80 responses, 1 missing at 1st review 91 responses, 0 missing at 2nd review

#### Appendix C.5.3 - Families feel supported

### I have friends and family that I see as often as I like

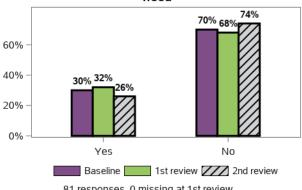


### I have people who I can ask for practical help as often as I need



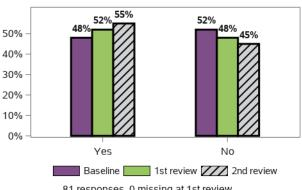
91 responses, 0 missing at 2nd review

#### I have people who I can ask to support my family member with disability as often as I need



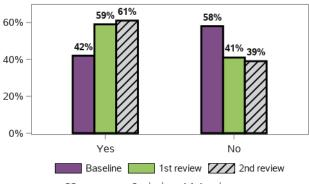
- 81 responses, 0 missing at 1st review
- 91 responses, 0 missing at 2nd review

#### I have people who I can ask for emotional support as often as I need



- 81 responses, 0 missing at 1st review
- 91 responses, 0 missing at 2nd review

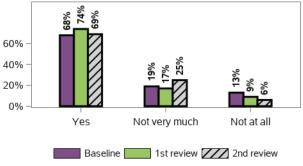
#### I have as much contact with other families of people with disability as I would like



- 32 responses, 0 missing at 1st review
- 33 responses, 0 missing at 2nd review

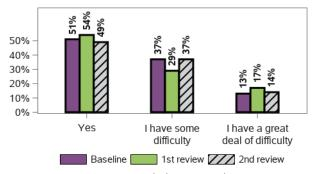
#### Appendix C.5.4 - Access to services

### I feel that the services my family member with disability and my family use listen to me



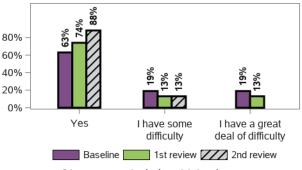
76 responses, 5 missing at 1st review 85 responses, 6 missing at 2nd review

#### I feel in control in selecting services and supports that meet the needs of my family member with disability and my family



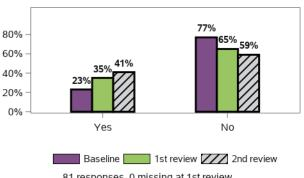
78 responses, 3 missing at 1st review 87 responses, 4 missing at 2nd review

#### I work in partnership with professionals and service providers to meet the needs of my family member with disability



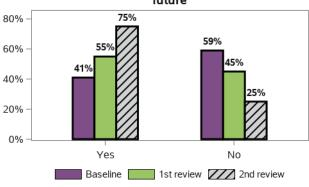
31 responses, 1 missing at 1st review 32 responses, 1 missing at 2nd review

# The services my family member with disability and my family receive meet our needs



81 responses, 0 missing at 1st review 91 responses, 0 missing at 2nd review

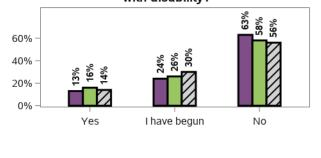
# The services my family member with disability and my family receive help us to plan for the future



31 responses, 1 missing at 1st review 32 responses, 1 missing at 2nd review

#### Appendix C.5.5 - Families have succession plans

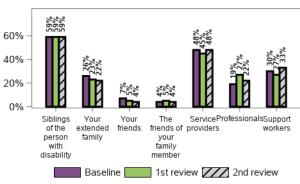
# Have you made plans for when you are no longer able to care for your family member with disability?



77 responses, 4 missing at 1st review 86 responses, 5 missing at 2nd review

Baseline 1st review 2772 2nd review

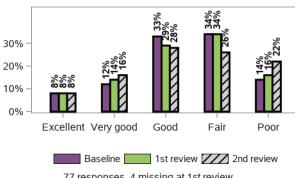
### Have you asked for assistance from any of the following?



22 responses, 0 missing at 1st review 27 responses, 0 missing at 2nd review

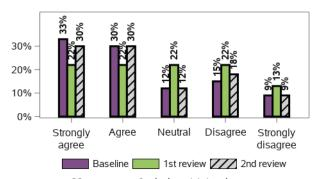
#### Appendix C.5.6 - Families enjoy health and wellbeing

#### In general, my health is



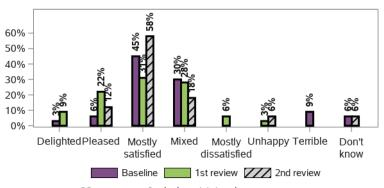
77 responses, 4 missing at 1st review 86 responses, 5 missing at 2nd review

#### I feel that having a family member with a disability has made it more difficult for me to meet the everyday costs of living



32 responses, 0 missing at 1st review 33 responses, 0 missing at 2nd review

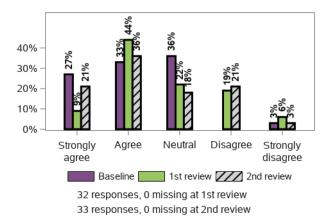
### Thinking about what happened last year and what I expect for the future, I feel



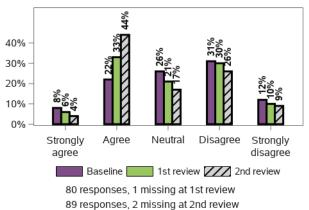
32 responses, 0 missing at 1st review 33 responses, 0 missing at 2nd review

#### Appendix C.5.6 - Families enjoy health and wellbeing (continued)

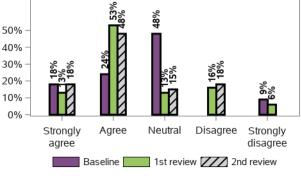
### I feel more confident about the future of my family member with disability under the NDIS



### I feel that my family member gets the support he/she needs

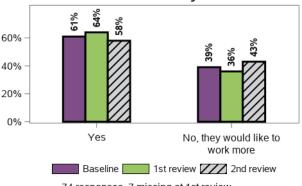


#### I feel that the services and supports have helped me to better care for my family member with disability



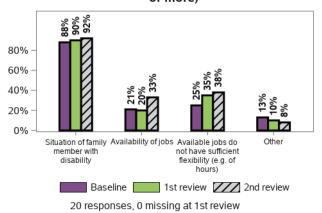
32 responses, 0 missing at 1st review 33 responses, 0 missing at 2nd review

#### Family who provide informal care to my family member with disability are able to work as much as they want



74 responses, 7 missing at 1st review 80 responses, 11 missing at 2nd review

### The barriers to working more are (choose one or more)

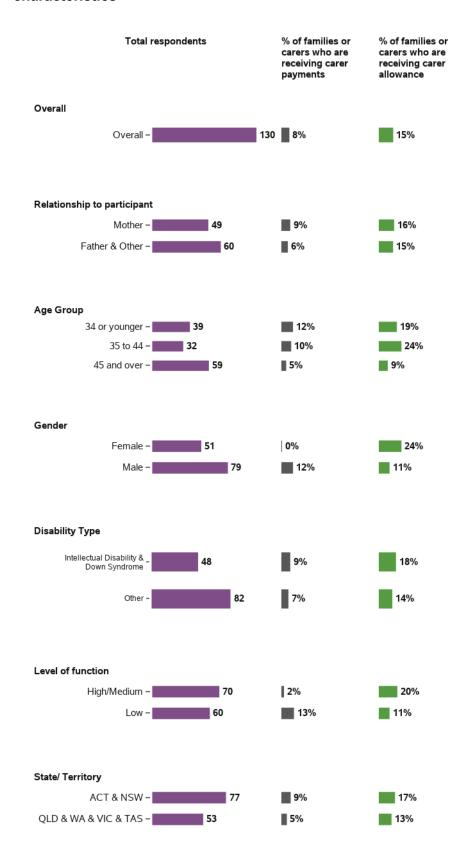


24 responses, 0 missing at 2nd review

# Appendix C.6 - Longitudinal change in indicators for SF and LF from baseline to 2nd review - participant characteristics

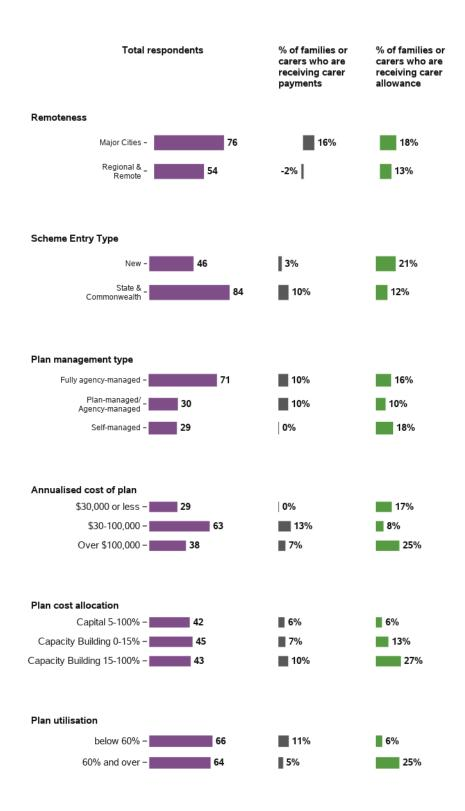
#### Appendix C.6.1 - Government benefits

Longitudinal change in indicators for SF from baseline to 2nd review - participant characteristics



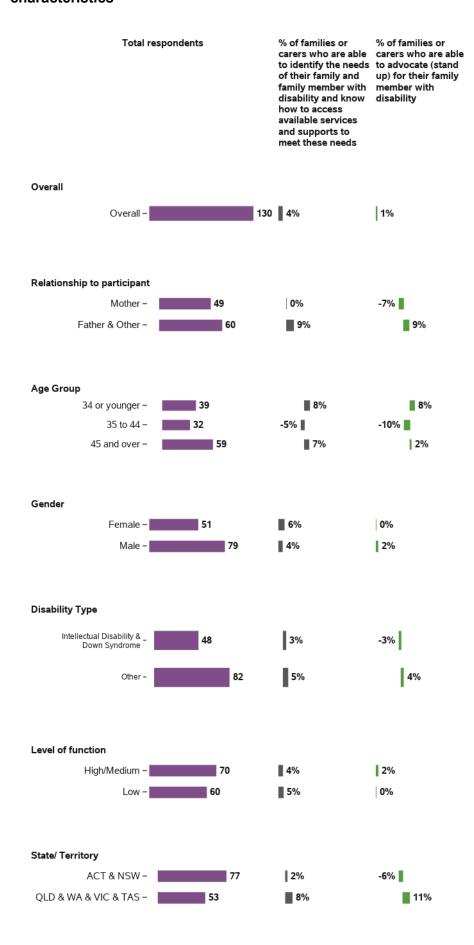
#### Appendix C.6.1 - Government benefits

# Longitudinal change in indicators for SF from baseline to 2nd review - participant characteristics (continued)



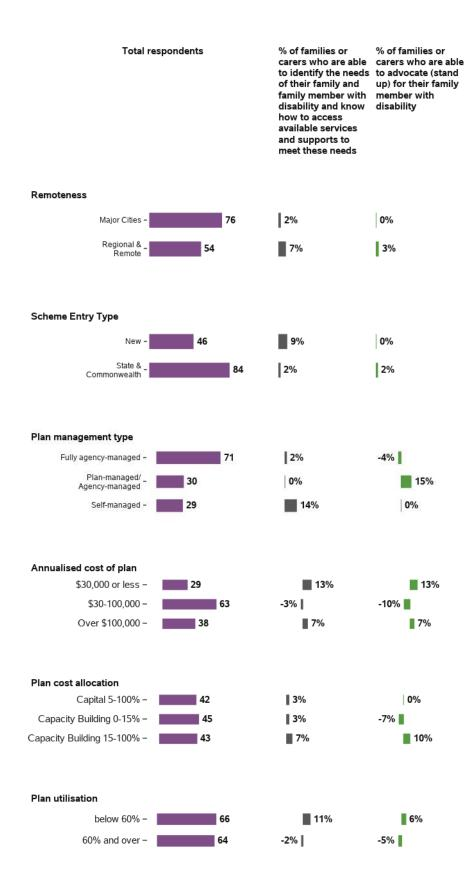
#### Appendix C.6.2 - Rights and advocacy

## Longitudinal change in indicators for SF from baseline to 2nd review - participant characteristics



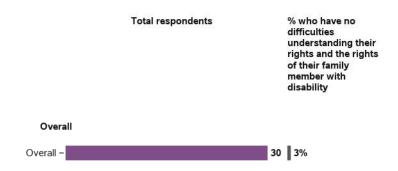
#### Appendix C.6.2 - Rights and advocacy

# Longitudinal change in indicators for SF from baseline to 2nd review - participant characteristics (continued)



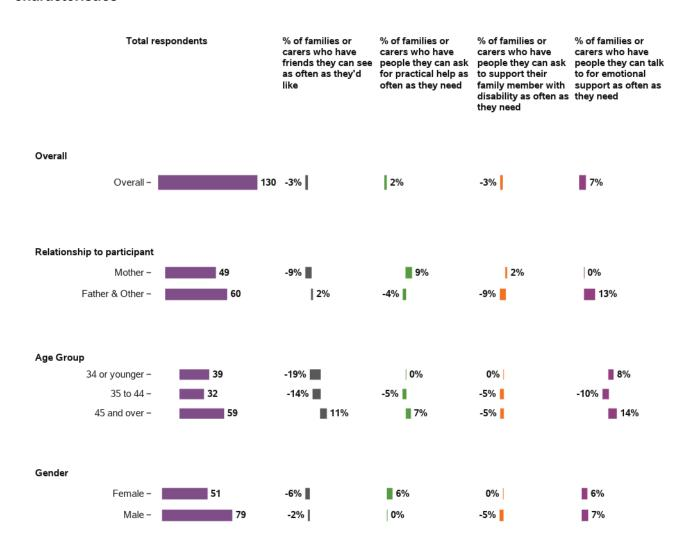
#### Appendix C.6.2 - Rights and advocacy

Longitudinal change in indicators for LF from baseline to 2nd review - participant characteristics



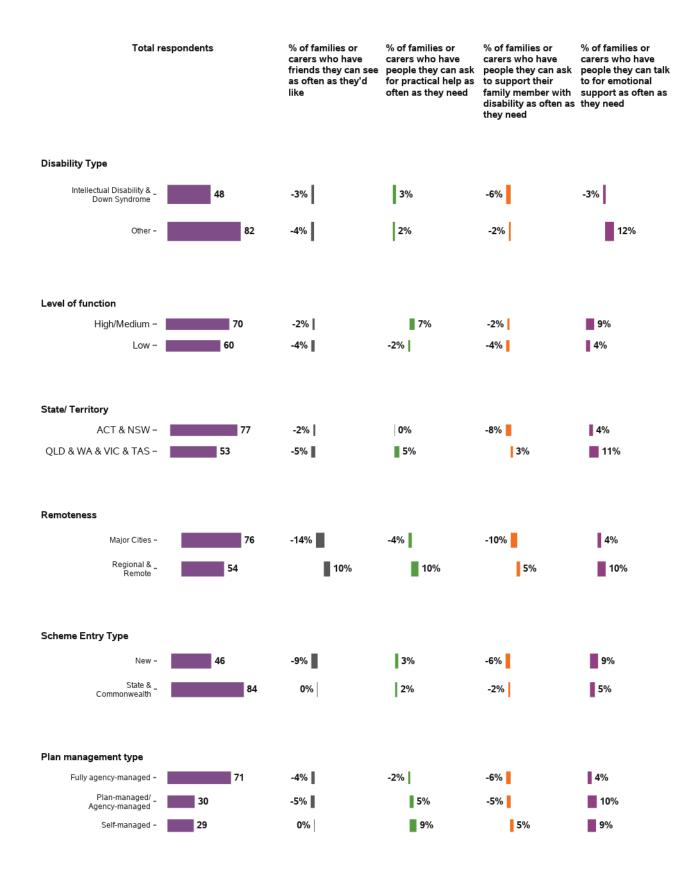
#### Appendix C.6.3 - Families feel supported

Longitudinal change in indicators for SF from baseline to 2nd review - participant characteristics



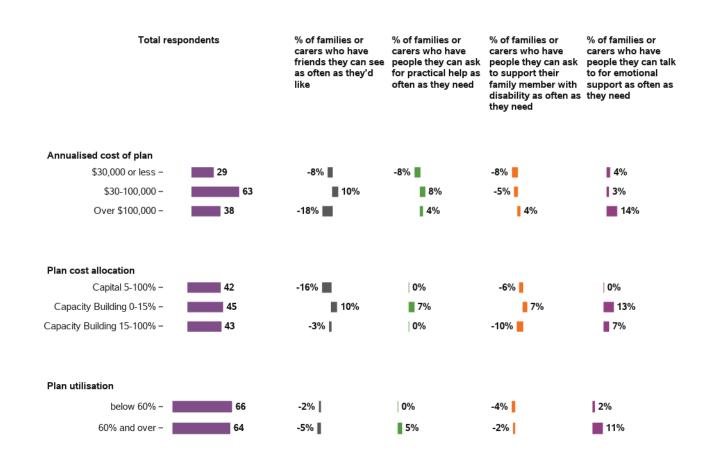
#### Appendix C.6.3 - Families feel supported

## Longitudinal change in indicators for SF from baseline to 2nd review - participant characteristics (continued)



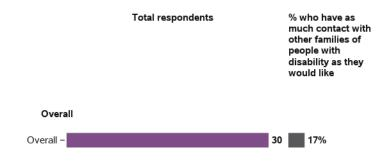
#### Appendix C.6.3 - Families feel supported

## Longitudinal change in indicators for SF from baseline to 2nd review - participant characteristics (continued)



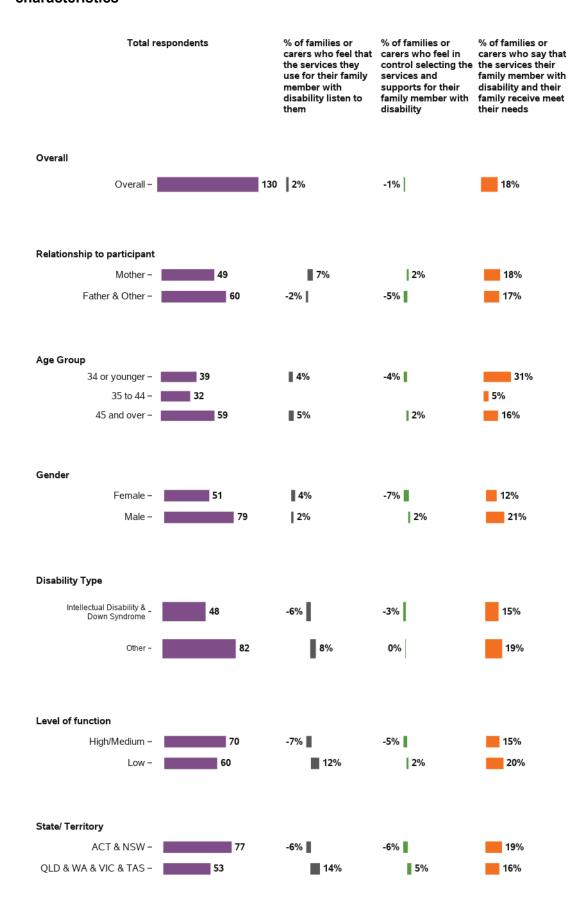
#### Appendix C.6.3 - Families feel supported

Longitudinal change in indicators for LF from baseline to 2nd review - participant characteristics



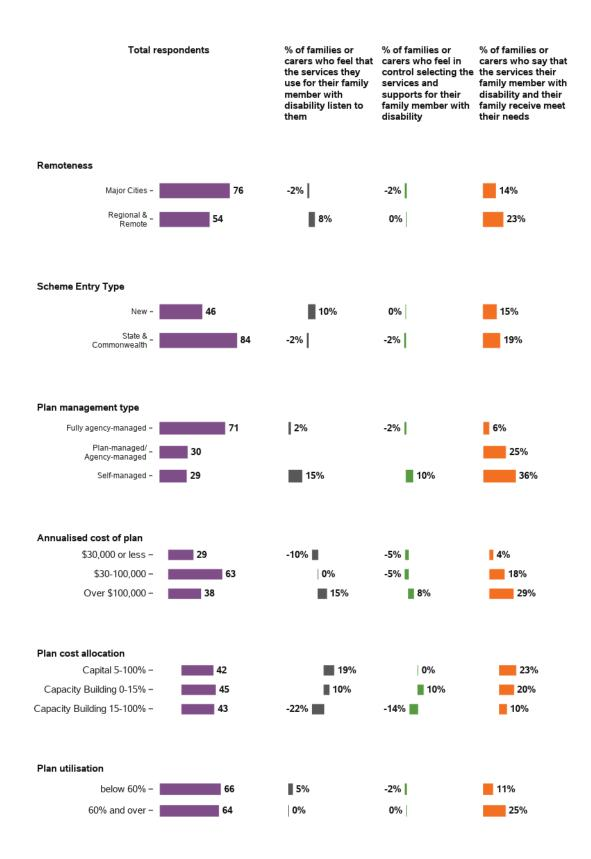
#### Appendix C.6.4 - Access to services

### Longitudinal change in indicators for SF from baseline to 2nd review - participant characteristics



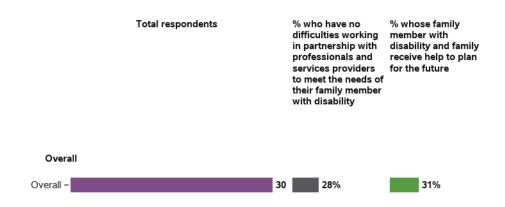
#### Appendix C.6.4 - Access to services

## Longitudinal change in indicators for SF from baseline to 2nd review - participant characteristics (continued)



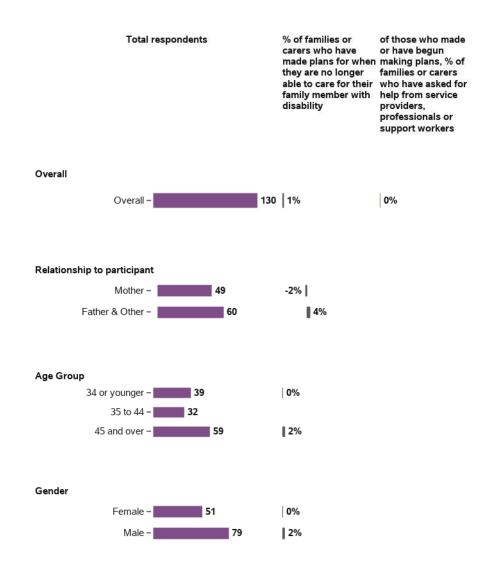
#### Appendix C.6.4 - Access to services

Longitudinal change in indicators for LF from baseline to 2nd review - participant characteristics



#### Appendix C.6.5 - Families have succession plans

Longitudinal change in indicators for SF from baseline to 2nd review - participant characteristics

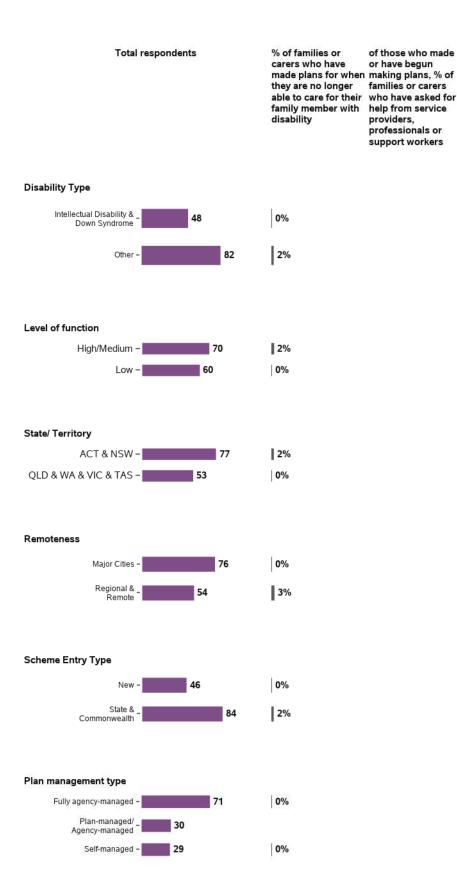


#### Appendix C.6.5 - Families have succession plans

#### Longitudinal change in indicators for SF from baseline to 2nd review - participant characteristics (continued)

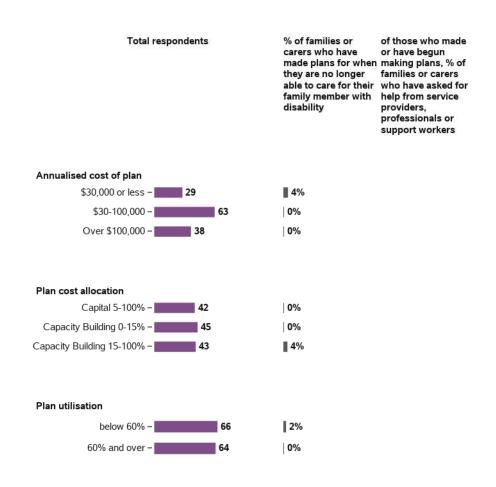
of those who made

professionals or support workers



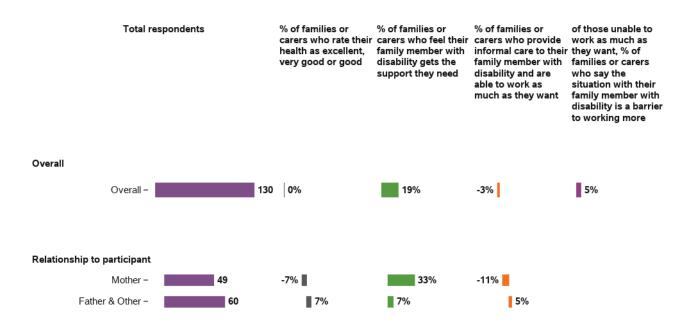
#### Appendix C.6.5 - Families have succession plans

## Longitudinal change in indicators for SF from baseline to 2nd review - participant characteristics (continued)



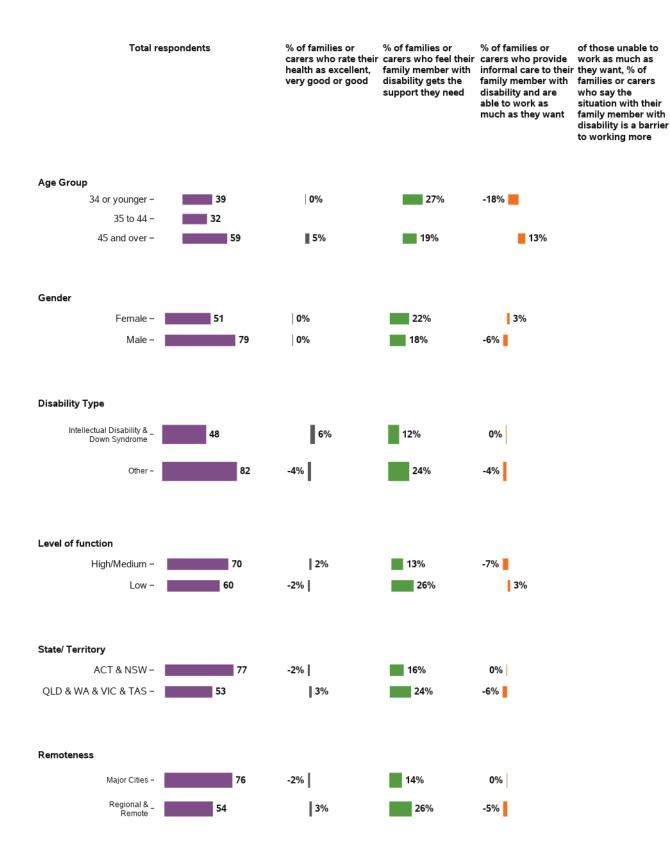
#### Appendix C.6.6 - Families enjoy health and wellbeing

### Longitudinal change in indicators for SF from baseline to 2nd review - participant characteristics



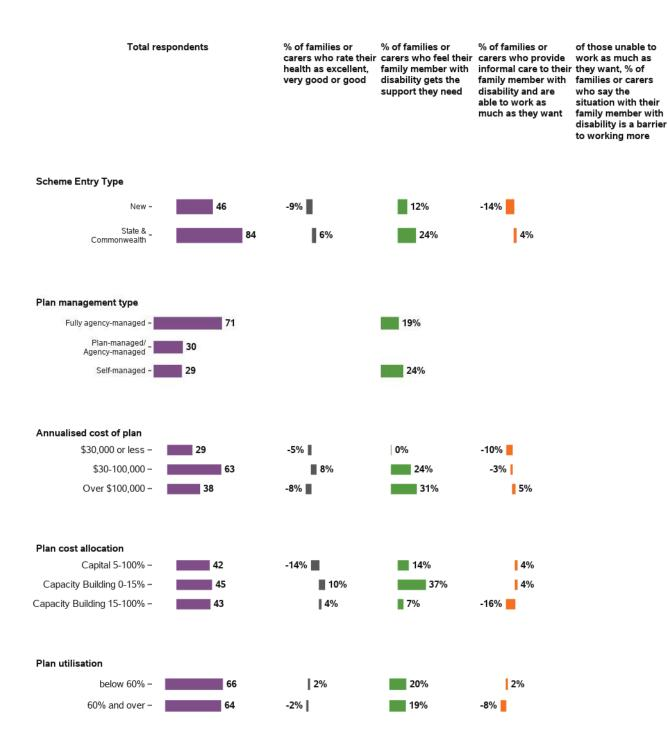
#### Appendix C.6.6 - Families enjoy health and wellbeing

# Longitudinal change in indicators for SF from baseline to 2nd review - participant characteristics (continued)



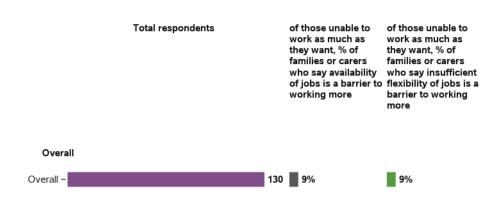
#### Appendix C.6.6 - Families enjoy health and wellbeing

# Longitudinal change in indicators for SF from baseline to 2nd review - participant characteristics (continued)



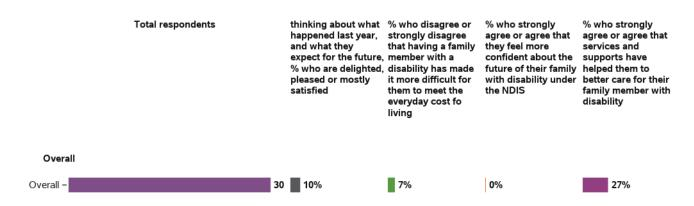
#### Appendix C.6.6 - Families enjoy health and wellbeing

Longitudinal change in indicators for SF from baseline to 2nd review - participant characteristics (continued)



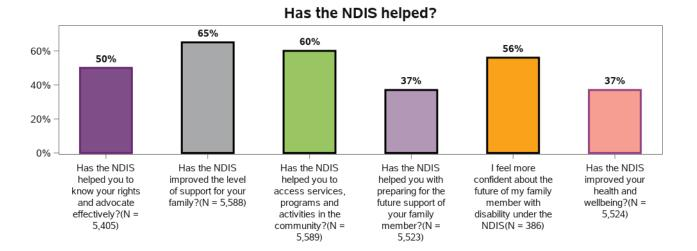
#### Appendix C.6.6 - Families enjoy health and wellbeing

Longitudinal change in indicators for LF from baseline to 2nd review - participant characteristics



### Appendix C.7 - Has the NDIS helped? questions

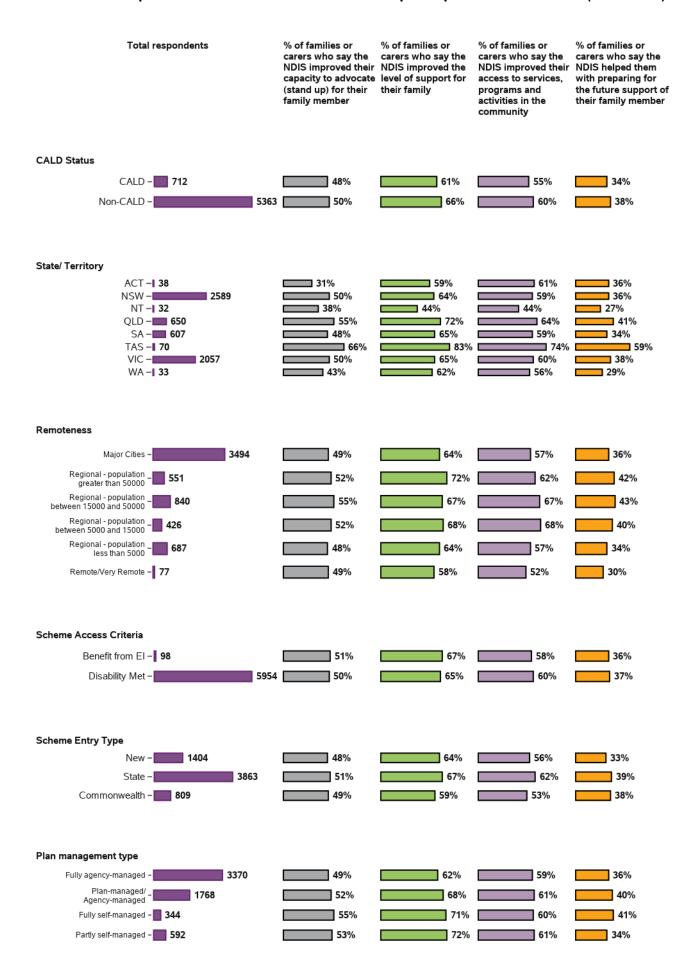
#### Aggregate summary at 1st review



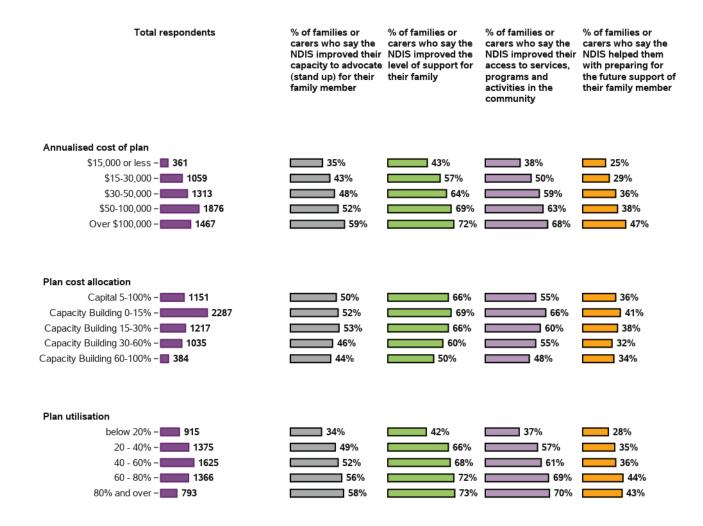
# Appendix C.8 - Has the NDIS helped? indicators for SF and LF at 1st review - participant characteristics

#### Appendix C.8.1 - All domains

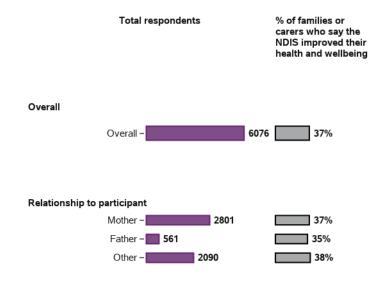


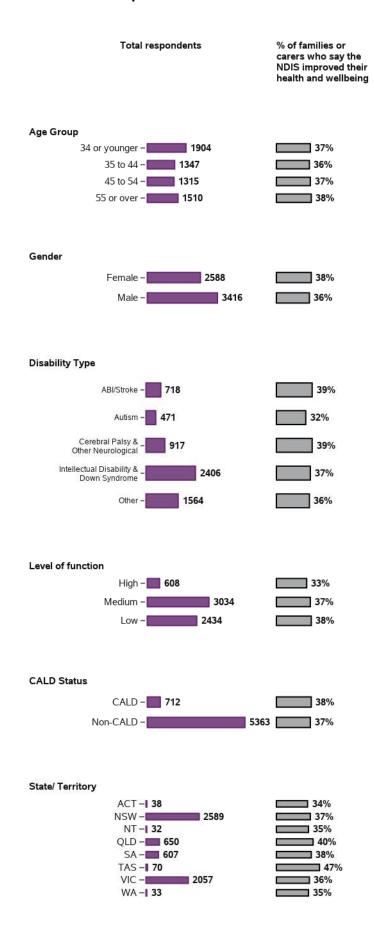



#### Has The NDIS Helped? indicators for SF at 1st review - participant characteristics (continued)



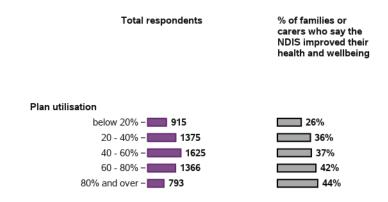
#### Appendix C.8.1 - All domains



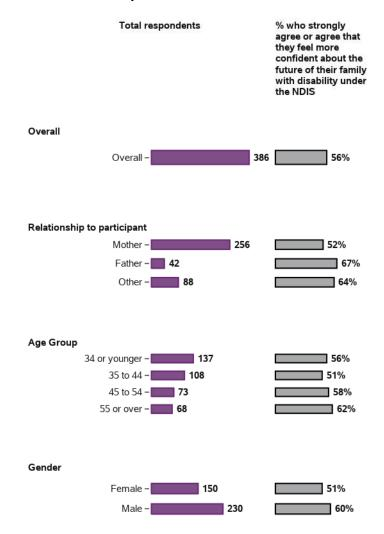


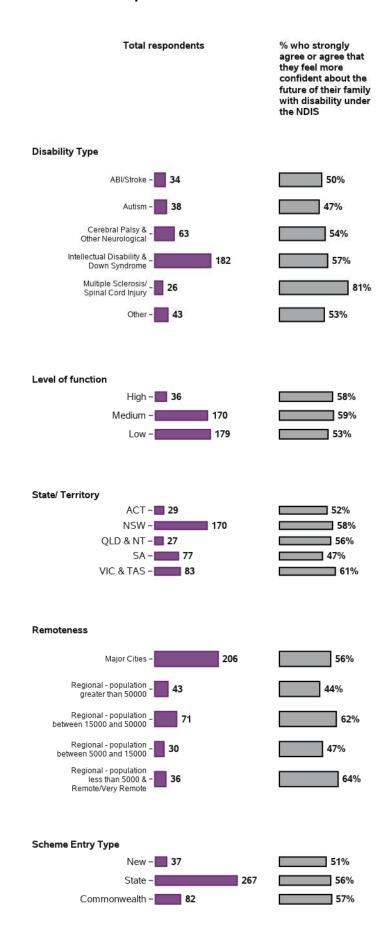


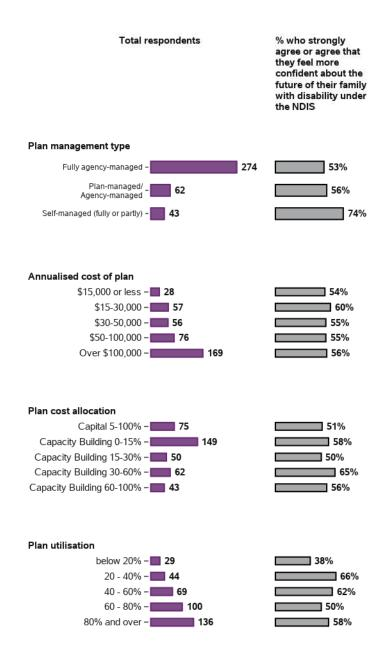
Has The NDIS Helped? indicators for SF at 1st review - participant characteristics (continued)



#### Appendix C.8.1 - All domains

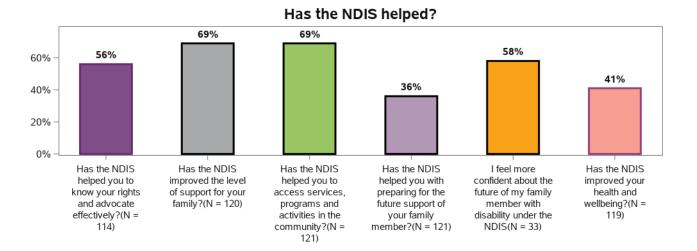






### Appendix C.9 - Has the NDIS helped? questions

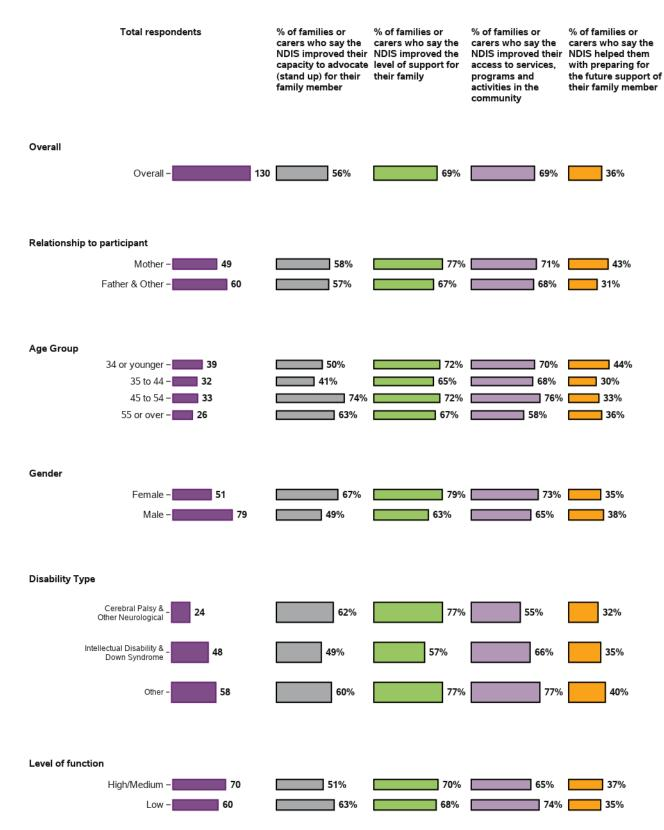
#### Aggregate summary at 2nd review

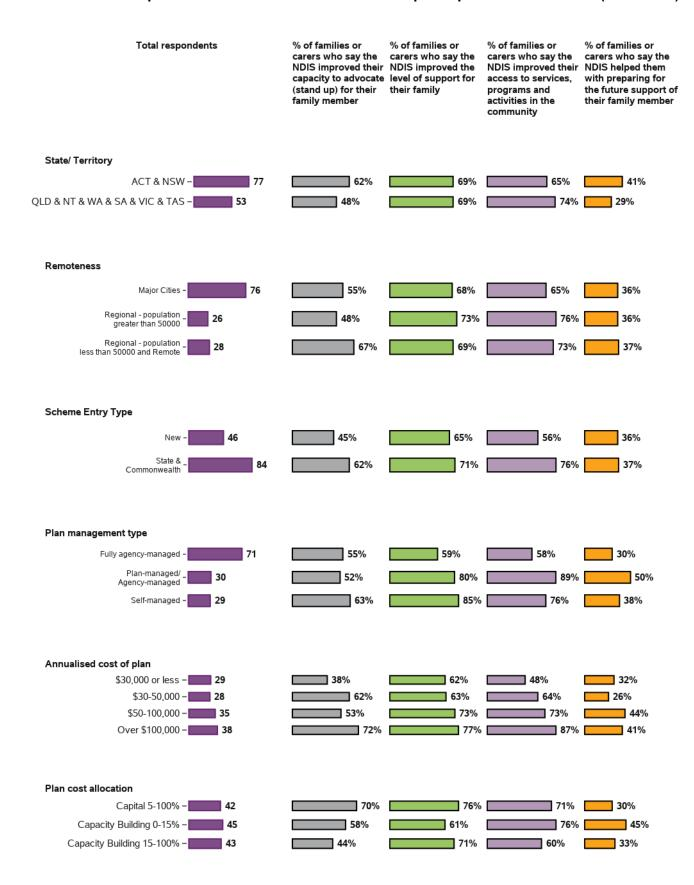


# Appendix C.10 - Has the NDIS helped? indicators for SF and LF at 2nd review - participant characteristics

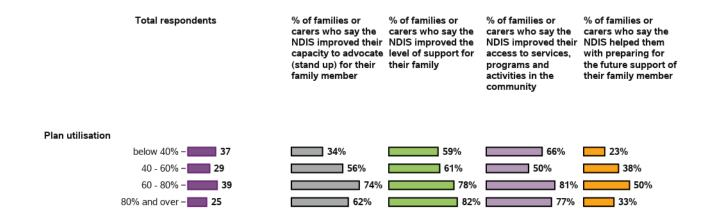
#### Appendix C.10.1 - All domains

#### Has The NDIS Helped? indicators for SF at 2nd review - participant characteristics

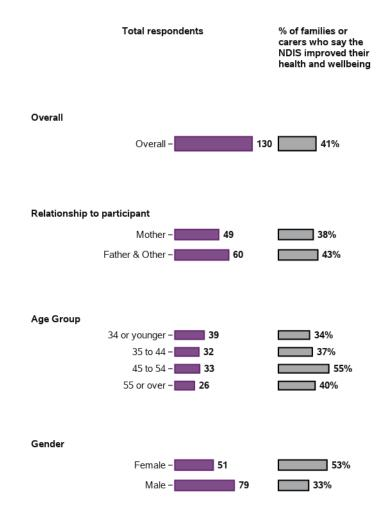


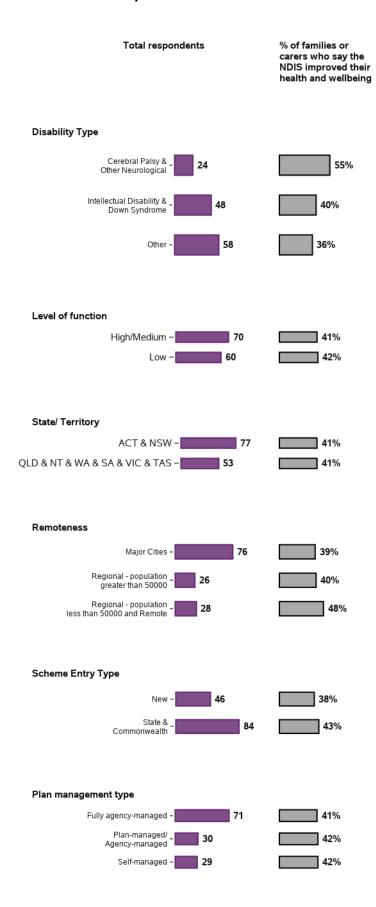


Has The NDIS Helped? indicators for SF at 2nd review - participant characteristics (continued)




#### Appendix C.10.1 - All domains





Has The NDIS Helped? indicators for SF at 2nd review - participant characteristics (continued)



#### Appendix C.10.1 - All domains

Has The NDIS Helped? indicators for LF at 2nd review - participant characteristics

